Mosquito Irradiation, Sterilization and Quality Control

Report of the First Research Coordination Meeting of an FAO/IAEA Coordinated Research Project, held in Vienna, Austria, from May 31 to June 4, 2021 (Virtual)

Reproduced by the IAEA

Vienna, Austria 2021

NOTE

The material in this document has been supplied by the authors and has not been edited by the IAEA. The views expressed remain the responsibility of the named authors and do not necessarily reflect those of the government(s) of the designating Member State(s). In particular, neither the IAEA not any other organization or body sponsoring this meeting can be held responsible for any material reproduced in this document.

TABLE OF CONTENTS

SUMMARY:	3
BACKGROUND	3
CO-ORDINATED RESEARCH PROJECT (CRP)	4
FIRST RESEARCH CO-ORDINATION MEETING (RCM)	
INDIVIDUAL PLANS ACCORDING TO TOPICS	6
1. IRRADIATION & STERILIZATION	9
2. QUALITY CONTROL	12
3. INTER-LAB STUDIES	13
4. LOGICAL FRAMEWORK	
5. REFERENCES	
ANNEX 1: LIST OF PARTICIPANTS	26
ANNEX 2: AGENDA	30
ANNEX 3: ABSTRACTS OF PRESENTATIONS	
ANNEX 4: INTERCOMPARISON OF DOSIMETRY SYSTEMS	
ANNEX 5: INTER-LAB COMPARISON OF FLIGHT ABILITY AND SEMI-F COMPETITIVENESS	TELD

Summary:

The application of the Sterile Insect Technique (SIT) in area-wide integrated pest management (AW-IPM) programmes continues to increase in response to requests from Member States. These requests include the development and refinement of SIT packages for programmes to control populations of different insect pests of agricultural, veterinary and human health importance. The development and operational application of such programmes with an SIT component against human disease vectors depends on the efficiency of irradiated sterile males to induce sterility in the target populations. Irradiation, in combination with other steps in the workflow from production to release of the sterile males is a critical point ultimately affecting performance in the field. Quality control is critical at every step of the SIT workflow, both pre- and post-irradiation.

This CRP will be the opportunity to investigate the impact of endogenous factors such as stage, age and genetic background on irradiation efficacy, as well as physiological mechanisms associated with genetic variation in radiation responses. We will also explore the impact of exogenous factors on radio-sensitivity, such as temperature, density, oxygen availability, irradiation source, dose-rate and energy of the rays. Another important aspect to characterize is the impact of irradiation on vectorial capacity of females, as well as on the cytoplasmic incompatibility and pathogen interference conferred by *Wolbachia* infection.

Finally, it will be important to develop and validate new quality control tools to monitor the product quality along the production chain and compare it between production and release centres.

Background

Scientific situation and problems to be researched: Insects are the most abundant, speciose and diverse animal group on this planet. Although most insect species are beneficial or harmless, there are a select few which are vectors of human diseases and their populations need to be managed. Conventional control methods are primarily based on insecticides. However, there are increasing concerns about their negative impact on human health and environment, as well as the inevitable selection of insecticide resistance due to their extensive use. The Sterile Insect Technique (SIT) represents a species-specific, non-polluting and environment-friendly approach that has been extensively used over the last 60 years to control populations of plant and animal pests, and animal disease vectors as a component of AW-IPM programmes. Due to its successful use against different target species, the requests for the application of the SIT against human disease vectors continues to increase from FAO and IAEA Member States (MS). Programme efficiency and cost-effectiveness depend on the efficiency of irradiated sterile males to induce sterility in the target populations. Irradiation, in combination with other steps in the workflow from production to release of the sterile males, is a critical point ultimately affecting performance in the field. Quality control is also critical at every step of the SIT workflow.

<u>Targeted species</u>: Currently, the following species of human health importance are considered potential targets for the SIT: Aedes aegypti, Ae. albopictus, Ae. polynesiensis, Anopheles albimanus, An. arabiensis, An. darlingi, An. gambiae complex, An. stephensi, Culex pipiens complex.

Importance of irradiation and quality control in SIT programmes

Historically, a variety of chemosterilants were used to sexually sterilize male mosquitoes with varying success and suitability for larger scale SIT programmes, and the evaluation of sterilizing male mosquitoes by irradiation has suggested that this is, to date, the most practical, safe and environment-friendly way to induce sterility, especially at large scale [Helinski et al., 2006]. The use of isotopic sources for gamma radiation (usually cobalt-60 or caesium-137), has been most commonly used for AW-IPM programmes with an SIT component. However, X rays and high energy electrons (in this case "high" refers to a minimum of 1-5MeV) are now becoming viable and practical alternatives (Gómez-Simuta et al., 2021). In irradiation processes, the key factor is the absorbed dose, which needs to be accurately controlled to ensure that treated insects are rendered sufficiently sterile but are still able to compete for wild females upon release. Therefore, accurate dosimetry (measurement of absorbed dose) is critical. Factors such as insect age and stage, handling methods, oxygen level, ambient temperature, dose-rate and many others prior to- and during irradiation, influence both the radio-sensitivity and biological viability of the irradiated mosquito. Because of these sources of variation, there is presently a lack of consensus on the irradiation protocols to produce high quality sterile male mosquitoes for field release, especially at a large scale. Thus, exploring the impact of these different factors, and their impact on the quality of the resulting sterile males, in interaction with other handling steps before release, is essential. A careful evaluation of these factors in the design of irradiation protocols can help to find a balance between the sterility and competitiveness of the irradiated males destined for field releases.

Many SIT programmes apply higher doses than required as a "precautionary" measure to ensure full sterility. However, this is likely to decrease the overall competitiveness of the sterile males which could compromise their effectiveness in the field. Therefore, the studies in this CRP proposal aim to understand the various factors affecting dose-response in mosquitoes to standardize the irradiation processes to optimize male sterility and quality. Moreover, the quality of the mosquitoes should be monitored with standard quality control (QC) procedures throughout the production process of the sterile males. The QC is necessary to both assess the efficacy and efficiency of mass-rearing and to predict the performance of those insects. There is a need to validate existing QC tests for both mass-rearing and field performance. Therefore, the studies in this CRP proposal aim to develop two types of QC indicators:

- Quick and efficient parameters that will be monitored routinely;
- More labour-intensive parameters that will be measured periodically over longer time intervals.

CO-ORDINATED RESEARCH PROJECT (CRP)

This Coordinated Research Project (CRP) is based on an expert group meeting on "Harmonization of Irradiation and Dosimetry Protocols for *Aedes* Invasive Mosquitoes" conducted in February 2018 and May 2019, Vienna, Austria.

The overall objective of this new **CRP D44004-CR-1**, approved for the **period 2020-2025**, is to understand irradiation induced effects, endogenous and exogenous factors that affect or improve dose-response, irradiation dosimetry procedures, impact of irradiation on vectorial capacity, impact of irradiation on cytoplasmic incompatibility and pathogen interference by *Wolbachia*, and to develop tools to assess quality of sterile male mosquitoes.

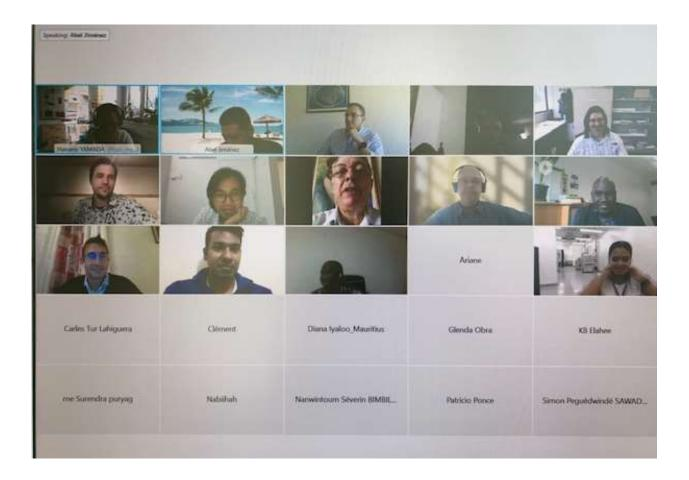
FIRST RESEARCH CO-ORDINATION MEETING (RCM)

21 scientists from 19 countries (including hosts) presented virtually during this first RCM, organized from Vienna, Austria from May 31st to June 4th, 2021. The list of participants, which included CRP contract and agreement holders is given in **Annex 1**. The agenda for the meeting is attached in **Annex 2**.

During the first three days of the RCM meeting, participants presented research relevant to the CRP, as well as their research plans for the following 18 months of the CRP.

During the last two days of the meeting, general discussions were held to define and review the thematic areas of the CRP, the review of the general and specific R&D objectives to be addressed during the 5 years of the CRP, and the CRP Logical Framework, in order to agree on minimum outputs to be achieved at the end of the CRP.

Abstracts of the presentations are compiled in **Annex 3** and a copy of all presentations were made available to all participants at the end of the RCM.



Individual Plans according to topics

Sub-topics:	Researchers	main interests
Irradiator qualification	Florent Kuntz	dosimetry; irradiators
	Patricio Ponce	mosquito organ depth, sperm production/age
	Hadian Sasmita	dosimetry; SOP e-beam
	Carlos Tur Lahiguera	dosimetry; e-beam
Factors affecting dose-response	Dan Hahn	hypoxia; stress factors
	Carlos Tur Lahiguera	various factors
	Hadian Sasmita	dose-rate; starvation
	Glenda Obra	various factors
	Romeo Bellini	pupae densities
	Ambicadutt Bheecarry	strain origin; Cs ¹³⁷ vs Co ⁶⁰
	Louis Clement Gouagna	endo. exo. factors
	Jair Virginio	pupae densities (atm); adult/pupae
Effects of irradiation on vector comp	etence	
	Ariane Dor	transm. risk released females
	Simon Sawadogo	irrad. An. arab.
	Clement Gouagna	Chik. Deng, Albo
	Pattamaporn Kittayapong	Ae. aegypti
Effect of irradiation on symbionts	Pattamaporn Kittayapong	Ae. aegypti

Quality Control		
Sub-topics:	Researchers	main interests
Product Quality control	Carlos Tur Lahiguera	product QC
	Ariane Dor	estab. baseline QC param.; novel tools
	Thierno Bakhoum	QC test validation
	Ambicadutt Bheecarry	QC test validation
	Antonios Michailakis	novel QC tests
	Glenda Obra	QC test validation
	Simon Sawadogo	An. arab. Swarming dynamics; optimize use of rhod.B for mating tests
	Zhiyong Xi	product QC
	Louis Clement Gouagna	use of rhod.B field compet
Process quality control		
	Carlos Tur Lahiguera	automated systems; proces e-beam
	Ariane Dor	novel tools
	Hadian Sasmita	process e-beam irrad
	Michael Samuel	irrad en masse Anoph.
	Kajla Seheli	irrad. en masse; UPSCALING PROCESS
	Louis Clement Gouagna	irrad protocols
Factors affecting downstream s	terile male quality	
	Arinae Dor	effects of chilling
	Michael Samuel	handling/irrad. methods
	Dan Hahn	cold tolerance

Heath MacMillan cold tolerance

Simon Sawadogo temp, dose on dispersal &

comp; swarming

Glenda Obra irrad effects on dispersal

Zhiyong Xi *factors improve irrad.*

outcome for females

1. Irradiation & Sterilization

Irradiation and dosimetry procedures

Standard dosimetry procedures using Gafchromic® film dosimeters for SIT are presented in (IAEA, 2004) and ISO standards are available for the use of radiochromic films (ISO/ASTM 2011) and dosimetry for SIT programmes (ISO/ASTM 2013). However, there is a need to develop standardized protocols for both irradiation and dosimetry procedures for human disease vectors.

Endogenous factors on irradiation efficacy

Life stage and age within each life stage are known to impact radiation sensitivity in many insect taxa, with radiation sensitivity decreasing with increasing developmental stages i.e. adults are less susceptible to radiation than larvae (Cogburn, Tilton and Brower, 1973; Dey and Manna, 1983; Dongre et al., 1997; Hallman and Thomas, 2010; Williamson, Mitchell and Seo, 1985). Similarly, it is well known that some insect taxa are more susceptible to sterilization by radiation than others (Bakri et al., 2005; Bakri, Mehta and Lance, 2005). For example, it takes much higher doses of radiation to sterilize moths than mosquitoes. It is not surprising that highly divergent insect taxa vary in their radiation sensitivities, but there is some limited evidence for radiation susceptibility differing between populations (Azizyan and Ter-Hovhannesyan, 2010). Terzian and Stahler (Terzian and Stahler, 1966) showed that radiation tolerance increases in eggs of the mosquito Aedes aegypti. Specifically, they showed substantially greater survival of mosquitoes after egg irradiation in a line selected over 35 generations compared to the unselected parental colony that had been in the laboratory for more than 20 years. Thus, we know there can be heritable variation for radiation susceptibility segregating even within long-standing laboratory colonies. Similarly, there is a substantial body of literature that shows naturally segregating genetic variation in radiation susceptibility within populations of the fly Drosophila melanogaster (Enfield, North and Erickson, 1981; Westerman and Parsons, 1973).

In addition to genetic variation, there may be other types of heritable effects on radiation sensitivity in insects due to epigenetic changes or vertically transmitted microbes. Beyond intracellular bacteria that are clearly vertically inherited (see specific paragraph on *Wolbachia* below), other microbiota may impact radiosensitivity by modulating the immune system which warrants more research.

Exogenous factors on irradiation efficacy

Mass-rearing and diet (nutritional state) affects mosquito overall biological quality, and may also affect dose-response, or more likely the propensity to repair cellular/DNA damage during and following irradiation procedures. Handling procedures prior to- and during irradiation may also have an effect on the resulting sterile adult male biology. Handling procedures include variable factors such as irradiation medium (in water or air), or pupal densities inside the sample irradiated (Yamada et al., 2019).

It has been suggested that lowering the ambient temperature during irradiation treatments reduces radiosensitivity, by reducing the insects' metabolic rate (Rananavare, Harwalkar and Rahalkar, 1991). This has yet to be assessed and confirmed for mosquito pupae, however maintaining consistency in all irradiation experiments in terms of temperature is good practice- not only for sterilizing pupae, but also for consistency and reliability in the dosimetry applied.

The oxygen levels, i.e. the atmospheric condition in which mosquitoes are subjected to before, and during radiation exposure can greatly influence the resulting induced sterility following irradiation, as is seen in other insects. Radiation effects are generally reduced in oxygen-poor environments (hypoxia) as compared to relatively oxygen-rich environments, or normoxia. Normoxia is defined as having roughly the same atmospheric oxygen content as would be expected in the local atmosphere at normal pressure and temperature, where normal temperature is 20°C and pressure is 1 atmosphere. Gaseous oxygen levels are often estimated as the partial pressure of oxygen relative to the other gases in the atmosphere, but for insects in regular air the field often approximates this as a percentage of oxygen relative to other gases in that air sample if at near normal pressure and temperature conditions. For example, the oxygen content of atmospheric air at normal pressure is often approximated as 21%. While a hypoxic condition is technically any atmosphere that is less than 21% oxygen, insects do not typically react to hypoxic conditions until oxygen levels reach less the 16% and hypoxia does not generally acutely affect insect growth, performance, and reproduction until oxygen content falls below 6% - termed severe hypoxia (Harrison, Greenlee and Verberk, 2018). There is a substantial literature showing that exposure of insects to severe hypoxia prior to and during irradiation affects the insects response to radiation, including lower levels of induced sterility or mortality for a given dose in severe hypoxia as well as occasionally improved post-irradiation performance of sterile males. Thus, the availability of oxygen to mosquito pupae and adults prior to and during the irradiation process should be carefully considered as a parameter that could affect the outcomes of the radiation treatment.

The effects of irradiation source, dose-rate and energy on dose-response in insects are not well understood. Their effects are often difficult to assess as researchers seldom have multiple irradiation devices to directly compare their sterilizing efficiency while controlling all (or most) other internal and external factors. Therefore, little data exists regarding this variable

Impact of male residual fertility on target populations

The impact of the potential introduction of colony genotypes and irradiation induced mutations into targeted populations through male residual fertility (e.g. possible effect on vectorial capacity) has not been studied. While it is known that optimal irradiation doses, designed to achieve the best combination of competitiveness and sterility, usually confer sub-sterility, no information is available on the traits of the produced progeny, which is relevant in the case of mosquitoes.

Impact of irradiation on vector capacity

When considering a mosquito release programme, one of the primary issues to be addressed is to the elimination of the females since females are blood feeders and therefore are potential disease vectors. However, current sex sorting techniques are not 100% efficient, and a small number of females are dispersed with males during releases. For this reason, the impact of irradiation on vectorial capacity needs to be assessed to determine at which level irradiated female mosquitoes can still transmit disease pathogens. It has been shown that irradiated females of several species of mosquitoes did not produce eggs at doses lower than those required for male sterilization (for *Anopheles arabiensis*, (Poda et al., 2017); (Dandalo et al., 2017), Aedes albopictus, (Balestrino et al., 2010; Bond et al., 2019; Yamada et al., 2014; Damiens personal communication), and Ae. aegypti,

(Bond et al., 2019) but no effect on blood feeding behaviour or survival in the laboratory has been observed for Anopheles arabiensis (Dandalo, 2017) and for Aedes albopictus (Moretti et al., 2021; Damiens personal communication). However, for Aedes aegypti, a reduction of blood feeding and longevity has been observed (Aldridge et al., 2020). Further experiments are needed to study this potential impact of irradiation. A modification of blood feeding or survival will have a strong effect on vectorial capacity.

Moreover, direct effects of irradiation on vector competence should also be assessed to determine if irradiated female mosquitoes can transmit disease pathogens. In a trial conducted in Burkina Faso on Anopheles arabiensis, oocyst prevalence of Plasmodium falciparum was significantly reduced in irradiated females but oocyst intensity (mean number of oocyst in the midgut of infected females) was not affected by irradiation (Guissou et al., 2020).

Impact of irradiation and mass-rearing on cytoplasmic incompatibility and pathogen interference conferred by *Wolbachia*

The combined IIT/SIT approach has been proposed to minimize the possibility of unintended population replacement, in which low-dose irradiation is used to sterilize any residual females not removed from released male mosquitoes without affecting the latter's fitness or mating performance (Zheng et al., 2019). In these combined IIT/SIT strategies, cytoplasmic incompatibility between Wolbachia-infected males from the colony with wild females not infected with the same Wolbachia strain plays the primary role in population suppression in the release program (Zhang et al., 2015). While some have suggested that IIT induced by Wolbachia or other vertically transferred microbes is sufficient as a mechanism for suppressing mosquito populations, the potential for accidental release of Wolbachiainfected females that could in turn cause the novel Wolbachia to be established in the environment is substantial when considering the release of millions of sterile male insects (Zhang et al., 2015). Thus, radiation treatments are often combined with Wolbachia-based IIT to sterilize the few females that are released during a large-scale operational program. In this case of IIT/SIT combined technique, the goal is to select doses that will completely sterilize females, but not necessarily sterilize males – although the additional partial sterilizing effects of radiation on males may also be useful for population suppression. Intracellular endosymbiotic bacteria in the genus Wolbachia are well known for their many physiological effects on insects, from inducing reproductive incompatibilities to altering vector competence for a number of viruses that can cause human diseases, among others (Dutra et al., 2016; van den Hurk et al., 2012; Pan et al., 2017, etc.). To our knowledge, there are no published studies evaluating the extent to which infection with Wolbachia or the particular strain of Wolbachia used for infection may affect the dose of radiation needed to sterilize females. It is possible that some Wolbachia strains may have greater effects on radiation sensitivity than other strains due to the physiological mechanisms that they may induce. Furthermore, it is also possible that the effects of any particular Wolbachia strain on mosquito physiology may be dependent on the genetic background of the mosquito strain involved. Wolbachia infection has been clearly shown to affect mosquito physiology with respect to the immune system and vector competence for a wide range of viruses, thus there may be additional interactions between radiation dose responses, Wolbachia genetic background, and the genetic background of the mosquito colony that require further investigation.

The Aedes albopictus line "HC" is superinfected with three different strains of Wolbachia: the original native double-infection involving wAlbA and wAlbB, and the transinfected wPip (Zheng et al., 2019). The wPip strain originated from the mosquito Culex pipiens and induces complete unidirectional cytoplasmic incompatibility (CI) when the triple-Wolbachia-infected HC males mate with wild-type Ae. albopictus females carrying only the native wAlbA and wAlbB double-infection. Given that IIT is based on CI conferred by Wolbachia, it is necessary to assess the impact of irradiation or mass-rearing on cytoplasmic incompatibility. Longitudinal monitoring every three months indicated no impact of mass-rearing on cytoplasmic incompatibility in Aedes albopictus HC line on CI (Y. Wu, pers. com.). wPip in HC mosquitoes inhibited replication of both Zika and dengue virus and blocked both horizontal and vertical transmission of Zika virus, indicating its ability to generate Wolbachia-mediated viral blocking. Data of annual monitoring indicate no impact of mass-rearing on pathogen interference in the Aedes albopictus HC line after 4 years of monitoring (Y. Wu, pers. com.). However, there is evidence of an impact of radiation on the density of Wolbachia in tsetse (Demirbas-Uzel et al., 2018). On the contrary, it did not modify Wolbachia density or pathogen interference in the Aedes albopictus line "HC" (Li et al., 2021). Moreover, there is evidence that wMel density in the adults of the Ae. aegypti line declined when eggs were held at 26-36°C or above with complete loss at 30-40°C (Ross et al., 2019) and no pathogen interference against Zika & Dengue 2 was observed in the Ae. aegypti line used in Singapore (C.H. Tan, pers. Com.). There is therefore a need to better characterize the impact of irradiation and mass-rearing on pathogen interference and CI conferred by Wolbachia.

2. Quality Control

Quality control methods for mosquito SIT

The term "Quality Control" (QC) in insect mass-rearing refers to the methods to assess and ensure the ability of produced sterile males to compete successfully with wild conspecifics to mate fertile females (Boller et al., 1981). The main objective of quality measurement is to detect any significant change in the produced insects, providing a rapid diagnosis so that the production process can be amended and ensure that sterile males will perform successfully after release.

Quality control in a mass-rearing facility needs to be divided into three basic processes: 1) quality control of the production, 2) quality control of the process and 3) quality control of the product. It is thus necessary to determine the correct size of the samples of eggs, larvae, pupae and adults, as well the number of repetitions (FAO/IAEA/USDA, 2014). The mass-rearing process must be monitored continuously to verify that each development stage meets the established requirements (Calkins and Parker, 2005; Hernandez et al., 2010, see Figure 1).

As mosquitoes are maintained in artificial rearing conditions and are submitted to strong selection during colonization to increase yields, behavioral modifications may produce some mating incompatibility between mass-reared males and wild females (Rull, Brunel and Mendez. M.E, 2005).

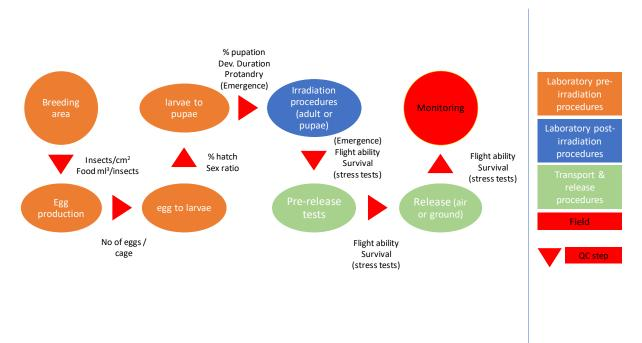


Fig. 1 Examples of quality control monitoring along the production chain of sterile male mosquitoes (Adapted from (FAO/IAEA/USDA, 2014))

Several quality-control tests have been developed and are regularly used along the production-release process (Balestrino *et al.*, 2017; Culbert *et al.*, 2018; FAO/IAEA/USDA. 2014). Most of these methods identified problems during rearing, irradiation, transport, holding, chilling, and release of the sterile males. Also, some field cage quality-control tests have been developed to evaluate male mating performance (Rull *et al.*, 2012). The procedures for releasing sterile males will generally be performed using the chilled adult technique, which immobilize the insects using low temperatures (6 to 10 ° C), which can also have a significant effect on the quality of sterile insects. For this reason, every batch of sterile males need to be monitored at each step of the production process, in order to detect any problem related with the final quality of the released insects (Arredondo *et al.*, 2016).

Moreover, some more complex tests which are costly and time consuming need to be conducted at regular intervals, e.g. competitiveness tests in semi-field settings (Bellini et al. 2013).

3. Inter-lab studies

1. Irradiation protocol including establishment of dose-response curves

A survey organized between MSs revealed that the irradiation doses necessary to induce 99% sterility were very variable between sites. However, many variable factors can explain this result of which most can be controlled for (apart from the dose rate). It would be useful to organize an inter-lab study with a strict protocol to be followed, in order to ensure the comparability of the results (see Appendix I of the Irradiation guideline at://www.iaea.org/sites/default/files/2020-guidelines-for-irradiation.pdf).

A preliminary step will be to organise a cross-lab study to evaluate the uncertainties of existent dosimetry systems to verify doses that are applied in the different labs/ projects. The protocol for this dosimetry trial is presented in annex 4.

2. Comparison of flight ability and semi-field competitiveness

Flight ability has been demonstrated to be a sensitive proxy of male quality, by comparing it to other QC reference parameters, namely survival and mating compatibility. However, there is no information on its predictive value for male competitiveness.

An inter-lab study will thus be organized within this CRP to measure the correlation between flight ability and semi-field competitiveness, following the protocols presented in annex 5.

4. Logical Framework

Logical Framework (table):

Narrative Summary	Objective Verifiable Indicators	Means of Verification	Important Assumptions
Overall Objective develop and evaluate irradiation and quality control procedures to be used for sterile insect technique (SIT) applications, as part of AW-IPM programmes, to control populations of mosquitoes, vectors of human diseases	N/A	N/A	Requests by Member States in the area of mosquito control using the SIT are increasing. To transfer this nuclear technology to Member States, the availability of irradiation and quality control procedures at large scale is an essential precondition. Biological material is available.

Sp	ecific Objectives			
1.	Understand the factors that affect sterilization by irradiation and downstream performance of the sterile male mosquitoes	At least three specific factors affecting irradiation described	Reports and published papers.	Specific factors affecting irradiation can be identified.
2.	Design and validate irradiation and dosimetry protocols for large numbers of mosquitoes, appropriate for operational programmes	Protocol for irradiation and dosimetry developed.	Reports and protocols.	Irradiating large numbers of mosquitoes without impacting their quality is possible.
3.	Develop and validate standard product QC procedures for sterile male mosquitoes	At least three QC tests developed and validated.	Reports and or published papers.	QC tests allowing fast and cheap evaluation can be developed and adopted by MSs.

Outcor	nes			
1.	Major drivers of variation in the efficacy of sterilization by irradiation identified and integrated into MSs protocols	Protocols adopted	Data collected	Protocols can be integrated into MS production systems.
2.	Guidelines for large-scale irradiation adopted and implemented	Guidelines developed	Data collected	Guidelines can be adopted by MSs.
3.	Guidelines for QC adopted and implemented within operational SIT mosquito programmes	Guidelines developed	Data collected	Guidelines can be adopted by MSs.

Outputs			
1. Data on the impact of	At least two	Reports and or	Biological material is
endogenous factors on	endogenous factors	published	available. Methods are
irradiation efficacy	impacting irradiation	papers	available or can be applied
including physiological and	efficacy identified	' '	to mosquitoes.
cellular processes			
available			
	At least two	Reports and or	Biological material is
2. Data on the impact of	exogenous factors	published	available. Methods are
exogenous factors on	impacting irradiation	papers	available or can be
irradiation efficacy	efficacy identified	papers	developed
available characterized	cificacy facilitifica		developed
available characterized	Frequency of	Reports and or	Methods are available or
3. Impact of the potential		published	can be developed
introduction of colony	quantified	papers	can be developed
genotypes and irradiation	quantineu	haheis	
induced mutations into			
targeted populations			
through residual fertility			
quantified	A+ a a a+ + a +	Donouto and an	l abayatan with
A looped of implication on	At least two traits	Reports and or	Laboratory with
4. Impact of irradiation on		published	appropriate level of
vectorial capacity including	capacity	papers	biosafety for vector
female behaviour, vector	characterized		competence studies
competence and longevity			available.
evaluated			
	At least two	Reports and or	Biological material
5. Impact of irradiation on	Wolbachia strains	published	available. Laboratory with
cytoplasmic	assessed	papers	appropriate level of
incompatibility and			biosafety for vector
pathogen interference			competence studies
conferred by Wolbachia			available.
quantified	One procedure		
	developed		
6. Irradiation and		Protocols	MSs will adopt irradiation
dosimetry procedures for		published	and dosimetry protocols
SIT applications	Impact of irradiation		
harmonized	compared to at least		
	two production steps	Reports and	QC protocols are available
7. Impact of irradiation	(measure impact of	published	or can be developed
relative to other	production steps &	papers	
production steps on the	irradiation on		
quality of male mosquitoes	mosquito quality)		
evaluated		Reports and	QC protocols can be
	At least two quality	published	developed
	control tests for the	papers	
8. Quality control methods			

to be applied to monitor the mosquito production process developed and validated 9. Quality control methods to be applied to monitor sterile male performance developed and validated 10. Results published in a peer reviewed journal	validated At least two quality control tests for sterile males performance	Reports and published papers Journal issue with published scientific papers.	QC protocols can be developed Data for publication available

Activities			
1. Announce project amongst established entomologists working on vectors and establish CRP	Proposals evaluated and 10 Research Contracts, 10 Research Agreements and 1 Technical Contract awarded.	Signed contract and agreements.	Suitable proposals submitted, funding available and approval of Contract and Agreements by CCRA-NA committee.
2. Organize first RCM to refine the logical framework and plan the overall activities of the CRP (3Q 2020)	1 st RCM held 2021.	Participants' activities and logical framework revised.	Contracts and Agreements signed by counterpart organizations.
3. Conduct Research and Development	New knowledge created on irradiation and QC of mosquitoes	Scientific papers and reports from the participants	Methods and resources available.
4. Organize second RCM to analyse progress in delivering research outputs and plan the next phase of the project (1Q, 2022).	2 nd RCM held 2022. (Q3, in Vienna)	Participants and RCM Progress Reports.	Progress satisfactory.
5. Organize a training on irradiation and quality control in conjunction with the second RCM	Training held in 2022 (2-3 day workshop, before the 2.RCM)	Training report	Suitable location to held the training and training material available
6. Conduct Research and Development	New knowledge created on irradiation and QC of mosquitoes	Scientific papers and reports from the participants	Methods and resources available.
7. Review the CRP after its third year	Satisfactory progress of research agreements and technical contract	Report	Contracts and Agreements properly managed by counterpart organizations. Methods and resources available.
8. Organize third RCM to analyse progress in delivering the research outputs and plan the final phase of the project. (3Q, 2023)	3 rd RCM to be held 2023.	Participants and RCM Progress Reports.	Progress satisfactory and mid-CRP evaluation approved by CCRA-NA committee.

9. Conduct Research and Development	New knowledge created on irradiation and QC of mosquitoes	Scientific papers and reports from the participants	Methods and resources available.
10. Organize final RCM to assess the success of the CRP in reaching its objectives and review the final publication. (1Q, 2025)	4 th RCM to be held 2025.	Participants and RCM Final Reports	Final reports are submitted to the Agency.
11. Evaluate the CRP and submit evaluation report.	Satisfactory completion of research agreements and technical contract	Report	Contracts and Agreements properly managed by counterpart organizations. Methods and resources available.
12. Publish the results of the CRP in a special issue of a peer reviewed journal.	At least 20 publications accepted.	Scientific publications.	Consensus can be found on appropriate peer review journal and acceptance by journal obtained.

5. References

Aldridge, R.L., Kline, J., Coburn, J.M., Britch, S.C., Boardman, L., Hahn, D.A., Chen, C. *et al.* 2020. Gamma-irradiation reduces survivorship, feeding behavior, and oviposition of female Aedes aegypti. *Journal of the American Mosquito Control Association*, 36(3): 152–160.

Arredondo, J., Ruiz, L., Hernández, E., Montoya, P. & Dáaz-Fleischer, F. 2016. Comparison of *Anastrepha ludens* (Diptera: Tephritidae) Bisexual and Genetic Sexing (Tapachula-7) Strains: Effect of Hypoxia, Fly Density, Chilling Period, and Food Type on Fly Quality. *Journal of Economic Entomology*, 109: 572–579.

Azizyan, A.A. & Ter-Hovhannesyan, A.R. 2010. Radiosensitivity of two strains of the codling moth *Cydia pomonella* (Linnaeus) (Lepidoptera: Tortricidae) originating from different elevations in Armenia. *Journal of Applied Entomology*, 134: 227–233.

Bakri, A., Heather, N., Hendrichs, J.P. & Ferris, I. 2005. Fifty years of radiation biology in entomology: Lessons learned from IDIDAS. *Annals of the Entomological Society of America*, 98: 1–12.

Bakri, A., Mehta, K. & Lance, D.R. 2005. Sterilizing insects with ionizing radiation. *In* V.A. Dyck, J. Hendrichs & A.S. Robinson, eds. *The Sterile Insect Technique: Principles and Practice in Area-Wide Integrated Pest Management*, pp. 233–268. , 3.3. Dordrecht, The Netherlands, Springer.

Balestrino, F., Medici, A., Candini, G., Carrieri, M., Maccagnani, B., Calvitti, M., Maini, S., Bellini, R. 2010. Gamma ray dosimetry and mating capacity studies in the laboratory on Aedes albopictus males. Journal Medical Entomology 47(4): 581-591. doi:10.1603/ME09272.

Balestrino, F., Puggioli, A., Carrieri, M., Bouyer, J. & Bellini, R. 2017. Quality control methods for *Aedes albopictus* sterile male production. *PLoS Neglected Tropical Diseases*, 11(9): e0005881.

Boller, E.F., Katsoyannos, B.I., Remund, U. & Chambers, D.L. 1981. Measuring, monitoring and improving the quality of mass-reared Mediterranean fruit flies, *Ceratitis capitata* (Wied.) 1. The RAPID quality control system for early warning. *Zeitschrift für Angewandte Entomologie*, 92: 67–83.

Bond, J.G., Osorio, A.R., Avila, N., Gómez-Simuta, Y., Marina, C.F., Fernández-Salas, I., Liedo, P. *et al.* 2019. Optimization of irradiation dose to *Aedes aegypti* and *Ae. albopictus* in a sterile insect technique program. *PloS one*, 14(2): e0212520. https://doi.org/10.1371/journal.pone.0212520

Calkins, C.O. & Parker, A.G. 2005. Sterile insect quality. *In* V.A. Dyck, J. Hendrichs & A.S. Robinson, eds. *The Sterile Insect Technique: Principles and Practice in Area-Wide Integrated Pest Management*, pp. 269–296. 3.4. Dordrecht, Springer.

Cogburn, R.R., Tilton, E.W. & Brower, J.H. 1973. Almond Moth: Gamma Radiation Effects on the Life Stages. *Journal of economic entomology*, 66: 745–751.

Culbert, N.J., Balestrino, F., Dor, A., Herranz, G.S., Yamada, H., Wallner, T. & Bouyer, J. 2018. A rapid quality control test to foster the development of genetic control in mosquitoes. *Scientific reports*, 8(1): 16179. https://doi.org/10.1038/s41598-018-34469-6

Dandalo, L.C. 2017. Characterization of a local genetic sexing strain as well as a wild population of Anopheles arabiensis from KwaZulu Natal, South Africa. (PhD Thesis)

Dandalo, L.C., Kemp, A., Koekemoer, L.L. & Munhenga, G. 2017. Effect of ionising (gamma) radiation on female *Anopheles arabiensis*. *Transactions of The Royal Society of Tropical Medicine and Hygiene*, 111(1): 38–40. https://doi.org/10.1093/trstmh/trx013

Demirbas-Uzel, G., De Vooght, L., Parker, A.G., Vreysen, M.J.B., Mach, R.L., Van Den Abbeele, J. & Abd-Alla, A.M.M. 2018. Combining paratransgenesis with SIT: impact of ionizing radiation on the DNA copy number of *Sodalis glossinidius* in tsetse flies. *BMC Microbiology*, 18(1): 160. https://doi.org/10.1186/s12866-018-1283-8

Dey, S.K. & Manna, G.K. 1983. Differential stage sensitivity to X-rays in a bug *Physopelta schlanbuschi*. *Natl.Acad.Sci.Letter*, 6: 101–103.

Dongre, T.K., Harwalkar, M.R., Nene, S.P. & Padwal-Desai, S.R. 1997. Radio-sensitivity of different developmental stages of pulse beetle (*Callosobruchus maculatus*). *Journal of food science and technology*, 34: 413–415.

Dutra, H.L.C., Rocha, M.N., Dias, F.B.S., Mansur, S.B., Caragata, E.P. & Moreira, L.A. 2016. *Wolbachia* blocks currently circulating Zika virus isolates in Brazilian *Aedes aegypti* mosquitoes. *Cell Host & Microbe*, 19: 771–774.

Enfield, F.D., North, D.T. & Erickson, R. 1981. Response to selection for resistance to gamma radiation in the cotton boll weevil. *Annals of the Entomological Society of America*, 74: 422–424.

Guissou, E., Poda, S., de Sales Hien, D.F., Yerbanga, S.R., Da, D.F., Cohuet, A., Fournet, F. *et al.* 2020. Effect of irradiation on the survival and susceptibility of female Anopheles arabiensis to natural isolates of Plasmodium falciparum. *Parasites & vectors*, 13: 1–11.

Hallman, G.J. & Thomas, D.B. 2010. Ionizing radiation as a phytosanitary treatment against fruit flies (Diptera: Tephritidae): Efficacy in naturally versus artificially infested fruit. *Journal of Economic Entomology*, 103: 1129–1134.

Harrison, J.F., Greenlee, K.J. & Verberk, W.C.E.P. 2018. Functional Hypoxia in Insects: Definition, Assessment, and Consequences for Physiology, Ecology, and Evolution. *Annual Review of Entomology*, 63(1): 303–325. https://doi.org/10.1146/annurev-ento-020117-043145

Hernandez, E., Escobar, A., Bravo, B. & Montoya, P. 2010. Chilled packing systems for fruit flies (Diptera: Tephritidae) in the sterile insect technique. *Neotropical Entomology*, 39: 601–607.

van den Hurk, A.F., Hall-Mendelin, S., Pyke, A.T., Frentiu, F.D., McElroy, K., Day, A., Higgs, S. et al. 2012. Impact of Wolbachia on infection with chikungunya and yellow fever viruses in the mosquito vector Aedes aegypti. PLoS Neglected Tropical Diseases, 6: e1892-.

IAEA. 2004. *Gafchromic® dosimetry system for SIT - Standard operating procedure* [online]. https://www.iaea.org/sites/default/files/17/12/gafchromic.pdf

Li, Y., Baton, L.A., Zhang, D., Bouyer, J., Parker, A.G., Hoffmann, A.A., Ng, L.C. *et al.* 2021. Reply to: Issues with combining incompatible and sterile insect techniques. *Nature*, 590(7844): E3–E5. https://doi.org/10.1038/s41586-020-03165-9

Moretti, R., Lampazzi, E., Fabbri, G., Lombardi, G., Damiani, C., Pioli, C., Desiderio, A. *et al.* 2021. Increased biting rate and decreased Wolbachia density in irradiated mosquitoes: safety issues in the framework of genetic control strategies. *bioRxiv*.

Pan, X., Pike, A., Joshi, D., Bian, G., McFadden, M.J., Lu, P., Liang, X. *et al.* 2017. The bacterium *Wolbachia* exploits host innate immunity to establish a symbiotic relationship with the dengue vector mosquito *Aedes aegypti*. *ISME J*.

Poda, S.B., Guissou, E., Gilles, J., Rayaisse, J.-B., Lefèvre, T., Roux, O. & Dabire, R.K. 2017. Impact of irradiation on reproductive performance of wild and laboratory Anopheles arabiensis mosquitoes. *American Journal of Tropical Medicine and Hygiene*, 97(5): 53–53.

Rananavare, H.D., Harwalkar, M.R. & Rahalkar, G.W. 1991. Influence of modifying factors on induction of sterility and mating ability of potato tuberworm, *Phthorimaea operculella* (Zeller). *Journal of Nuclear Agriculture and Biology*, 20(3): 199–205.

Ross, P.A., Ritchie, S.A., Axford, J.K. & Hoffmann, A.A. 2019. Loss of cytoplasmic incompatibility in Wolbachia-infected Aedes aegypti under field conditions. *PLoS neglected tropical diseases*, 13(4): e0007357.

Rull, J., Birke, A., Ortega, R., Montoya, P. & Lopez, L. 2012. Quantity and safety vs. quality and performance: conflicting interests during mass rearing and transport affect the efficiency of sterile insect technique programs. *Entomologia Experimentalis et Applicata*, 142: 78–86.

Rull, J., Brunel, O. & Mendez. M.E. 2005. Mass rearing history negatively affects mating success of male *Anastrepha ludens* (Diptera: tephritidae) reared for sterile insect technique programs. *Journal of Economic Entomology*, 98: 1510–1516.

Terzian, L.A. & Stahler, N. 1966. A selected strain of *Aedes aegypti* resistant to gamma radiation. *Radiation Research*, 28: 643–646.

Westerman, J.M. & Parsons, P.A. 1973. Asymmetrical responses to directional selection for radiation resistance and sensitivity in *Drosophila*. *Experientia*, 29: 722–724.

Williamson, D.L., Mitchell, S. & Seo, S.T. 1985. Gamma irradiation of the Mediterranean fruit fly (Diptera: Tephritidae): Effects of puparial age under induced hypoxia and female sterility. *Annals of the Entomological Society of America*, 78: 101–106.

Yamada, H., Maiga, H., Juarez, J., Carvalho, D.D.O., Mamai, W., Ali, A., Bimbile-Somda, N.S. *et al.* 2019. Identification of critical factors that significantly affect the dose-response in mosquitoes irradiated as pupae. *Parasites & vectors*, 12(1): 1–13.

Yamada, H., Parker, A.G., Oliva, C.F., Balestrino, F. & Gilles, J.R.L. 2014. X-ray-induced sterility in *Aedes albopictus* and male longevity following irradiation. *Journal of Medical Entomology*, 51: 811–816. https://doi.org/10.1603/ME13223

Zhang, D., Zheng, X., Xi, Z., Bourtzis, K. & Gilles, J.R.L. 2015. Combining the sterile insect technique with the incompatible insect technique: I-impact of *Wolbachia* infection on the fitness of triple-and double-infected strains of *Aedes albopictus*. *PLoS One*, 10: e0121126-.

Zheng, X., Zhang, D., Li, Y., Yang, C., Wu, Y., Liang, X., Liang, Y. *et al.* 2019. Incompatible and sterile insect techniques combined eliminate mosquitoes. *Nature*, 572: 56–61. https://doi.org/10.1038/s41586-019-1407-9

ANNEX 1: List of participants

D44004-CR-1

First Research Coordination Meeting on Mosquito Irradiation, Sterilization and Quality Control Seibersdorf, Austria 31 May to 4 June 2021

<u>List of Participants</u> (as of 2021-05-06)

S. No.	Authority	Personal Details			
1	Bangladesh	Ms Kajla SEHELI			
	G	Insect Biotechnology Division			
		Institute of Food and Radiation Biology			
		AERE Bangladesh Atomic Energy Commission			
		Ganakbari			
		1349 SAVAR			
		BANGLADESH			
		Tel:+880 27790527			
		Email:kseheli@gmail.com			
2	Brazil	Mr Jair FERNANDES VIRGINIO			
		BioFabrica MOSCAMED			
		Av. C1, 992 - Quadra D 13, Lote 15			
		Distrito Industrial do São Francisco			
		48.908-000 JUAZEIRO			
		BRAZIL			
		Tel:+55 (74)36125399			
		Email: jair@moscamed.org.br			
3	Burkina Faso	Mr Simon SAWADOGO			
		Institut de recherche en sciences de la santé - IRSS			
		399, Avenue de la Liberté			
		P.O. Box 545			
		BOBO-DIOULASSO			
		BURKINA FASO			
		Tel:			
		Email:sawsimp2005@yahoo.fr			
4	Canada	Mr Heath MACMILLAN			
		Carleton University			
		1125 Colonel By Drive			
		K1S 5B6 OTTAWA			
		CANADA			
		Tel:			
		Email: heath.macmillan@carleton.ca			

S. No.	Authority	Personal Details
5	China	Mr Zhiyong XI
		Zhongshan School of Medicine, Sun Yat-sen University
		Zhongshan 2nd Road, No 74
		Microbiology Building, Floor 5, Room 502
		510080 GUANGZHOU
		CHINA
		Tel:+1 5174327506
		Email:xizhiyong@yahoo.com
6	Ecuador	Mr William Patricio PONCE YAULEMA
		Instituto Nacional de Investigación en Salud Publica (INSPI)
		Coordinador INSPI- Quito Zona 9.
		Iquique No14-285 y Yaguachi
		170136 QUITO
		ECUADOR
		Tel:+593 (6299)(5939)99584167
		Email:wpponcey@yahoo.com
7	France	Mr Florent KUNTZ
		Aerial CRT - Parc d'innovation
		250, rue Laurent Fries
		67412 ILLKIRCH
		FRANCE
		Tel:+33 3 88 19 15 17
		Email: <u>florent.kuntz@aerial-crt.com</u>
8	Greece	Mr Antonios MICHAILAKIS
		8, S. Delta str.
		ATHENS
		GREECE
		Tel:00306977484842
		Email:a.michaelakis@bpi.gr
9	Indonesia	Mr Hadian SASMITA
		Center for the Application of Isotope and Radiation Technology
		Jalan Lebak Bulus Raya No. 49
		12070 JAKARTA
		INDONESIA
		Tel:+62 (021)7690709
		Email: hisasmita@batan.go.id
10	Italy	Mr Romeo BELLINI
		Centro Agricoltura Ambiente
		G. Nicoli
		Via Argini Nord 3351
		CREVALCORE
		ITALY
		Tel:
		Email:rbellini@caa.it

S. No.	Authority	Personal Details
11	Mauritius	Mr Ambicadutt BHEECARRY
		Ministry of Health and Quality of Life; Vector Biology and Control
		Division
		SSR Botanical Garden Street
		74213 CUREPIPE
		MAURITIUS
		Tel:+230 6740031
		Email:abheecarry.vbcd@govmu.org
12	Mexico	Ms Ariane DOR
		El Colegio de la Frontera Sur - Unidad Tapachula
		Carretera Antiguo Aeropuerto km 2.5
		30700 Tapachula, Chiapas, México
		Email:ador@ecosur.mx
13	Philippines	Ms Glenda OBRA
		Philippine Nuclear Research Institute (PNRI)
		P.O. Box 213, Commonwealth Avenue, Diliman
		QUEZON CITY
		PHILIPPINES
		Tel:+63 2 92 96 011
		Email:gbobra@pnri.dost.gov.ph
14	Reunion	Mr Louis GOUAGNA
		Institut de Recherche pour le Développement
		IRD Réunion, CS 41095 - 2 rue Joseph Wetzell
		97495 SAINTE CLOTILDE CEDEX
		REUNION
		Tel:
		Email: louis-clement.gouagna@ird.fr
15	Senegal	Mr Mame Thierno BAKHOUM
		Institut sénégalais de recherche agricole (ISRA); Laboratoire national
		d'élevage et recherches vétérinaires (LNERV)
		Route du Front de Terre - B.P. 2057
		DAKAR
		SENEGAL
		Tel:00221773721659
		Email: thierno.bakhoum@gmail.com
16	South Africa	Mr Michael SAMUEL
		Wits Health Consortium
		Medical Entomology Research Group
		31 Princess of Wales Terrace, P.O. Box X2600
		2193 PARKTOWN, JOHANNESBURG
		GAUTENG
		SOUTH AFRICA
		Tel:+27 115550303
		Email: michaels@nicd.ac.za

S. No.	Authority	Personal Details
17	Spain	Mr Carlos TUR LAHIGUERA
		Empresa de Transformacion Agraria, SA (TRAGSA)Instituto Valenciano
		de Investigaciones Agrarias -IV
		Carretera Moncada a Naqueda Km 4,5
		46113 VALENCIA
		SPAIN
		Tel:+34 (628)255486
		Email:ctur@tragsa.es
18	Thailand	Ms Pattamaporn KITTAYAPONG
		Center of Excellence for Vectors and Vector-Borne Diseases, Faculty of
		Science, Mahidol University
		999 Phutthamonthon 4 Road, Salaya
		73170 NAKHON PATHOM
		THAILAND
		Tel:+66 2 4410 227
		Email:pkittayapong@gmail.com
19	United States of America	Mr Daniel HAHN
		Department of Entomology and Nematology
		University of Florida
		P.O. Box 110620
		32611-0620 GAINESVILLE
		FL
		UNITED STATES OF AMERICA
		Tel:
		Email:dahahn@ufl.edu
20	IAEA	Mr Rui Cardoso Pereira
		Insect Pest Control Section Joint FAO/IAEA Division of Nuclear
		Techniques in Food and Agriculture
		Department of Nuclear Sciences and Applications
		International Atomic Energy Agency
21	IAEA	Mr Hamidou MAIGA
		Insect Pest Control Section Joint FAO/IAEA Division of Nuclear
		Techniques in Food and Agriculture
		Department of Nuclear Sciences and Applications
		International Atomic Energy Agency
22	IAEA	Ms Hanano YAMADA
		Insect Pest Control Section Joint FAO/IAEA Division of Nuclear
		Techniques in Food and Agriculture
		Department of Nuclear Sciences and Applications
		International Atomic Energy Agency

ANNEX 2: Agenda

First FAO/IAEA Research Co-ordination Meeting "Mosquito Irradiation, Sterilization and Quality Control" May 31 – June 4, 2021

Vienna, Austria - Virtual

Monday May 31, 2021

Day 1: The Americas (time zone)

Webex session open at 14:00 CET (Vienna time)

CET (local time for presenter)

14.30 – 15.00 OPENING REMARKS

15.00 – 15:30 Hanano Yamada & Hamidou Maiga

Irradiation studies & Quality Control methods and tools at the IPCL

15.30 – 16.00 (10.30 – 11.00) **Jair Virginio** (Brazil, -5)

Adult mosquito irradiation at Moscamed Brasil

16.00 - 16.30 (10.00 - 11.30) **Dan Hahn** (USA, FL, -6)

Thinking about hypoxia and temperature treatments for improving sterile male performance in the field.

16.30 – 17.00 (10.30–11.00) **Heath MacMillan** (Canada, (Ottawa) -6)

Can we improve the field performance of SIT Aedes aegypti through assisted thermal acclimation?

17.00 - 17.30 (10.00 - 10.30) **Patricio Ponce** (Ecuador, -7)

Irradiation assays for Aedes aegypti from Ecuador

17.30 - 18.00 (10.30 - 11.00) Ariane Dor (Mexico, -7)

Development and evaluation of quality control methods for the application of the SIT in Aedes aegypti

BREAK 10 min

1 hour Discussion

Europe & Africa (time zones) Day 2:

Webex session open at 12:00 CET (Vienna time)

CET (local time for presenter)

12.45 - 13.00

OPENING REMARKS

13.00 – 13.30 (15.00 – 15.30) Ambicadutt Bheecarry

(Mauritius, +2)

Optimizing the quality of sterile Ae. albopictus males released as part of a Sterile Insect Technique (SIT) feasibility study in Mauritius

13.30 – 14.00 (13.30 – 14.00) Louis Clement Gouagna

(France)

Standardization of irradiation process of Aedes albopictus males under mass-rearing conditions in support of SIT program in La Reunion Island

14.00 - 14.30 (15.00 - 15.30)

Antonios Michailakis

(Greece, +1)

Testing quality control methods for irradiated Aedes albopictus males

14.30 - 15.00

Florent Kuntz

(France)

Dosimetry challenges and irradiation modality effect on mosquito

15.00 - 15.30

David Almenar

(Spain)

Development of protocols and materials for medium-large scale sterilisation by ionizing irradiation and electron-beam technology, and Quality Control of Aedes mosquitoes

15.30 - 16.00

Romeo Bellini

(Italy)

Scenarios for the application of SIT on Aedes invasive species in Europe

BREAK

16.30 - 17.00

Michael Samuel

(South Africa)

Optimizing bulk irradiation of mass-reared Anopheles arabiensis males in prospective of a pilot sterile male release programme in South Africa

17.00 – 17.30 (14.30 – 15.00) Mame Thierno Bakhoum

(Senegal, -2)

Quality control procedures of Aedes aegypti sterile males to ensure effective area-wide integrated management programmes

17.30 – 18.00 (15.30 – 16.00) **Simon Sawadogo**

(Burkina Faso, -2)

Evaluating the influence of environmental factors on the swarming and mating competitiveness of sterile males of Anopheles arabiensis and the irradiation dosage on the vector competence of sterile females under semifield and field conditions

Discussion 1 hour

Wednesday June 2, 2021

Day 3: Asia (time zones)

Webex session open at 08:00 CET

CET (local time for presenter)

08.45 - 09.00

OPENING REMARKS

09.00 - 09.30 (15.00 - 15.30)(Philippines, +6)

> Irradiation, Sterilization and Quality Control of Dengue Mosquito, Aedes aegypti in the Philippines

09.30 - 10.00 (15.30 - 16.00)Yongjun Li (China, +6).

> Quality control of long-term mass-reared Aedes albopictus for suppression

10.00 - 10.30 (15.00 - 15.30)**Hadian Sasmita** (Indonesia, +5)

Exploring the critical factors influencing the radiation sensitivity in irradiated males Aedes aegypti

10.30 - 11.00 (15.30 - 16.00)**Pattamaporn Kittayapong** (Thailand, +5)

Glenda Obra

Title to be provided

11.00 - 11.30 (15.00 - 15.30)Kajla Seheli (Bangladesh, +4)

Optimization of irradiation dose and quality assurance of sterile male Aedes aegypti: A laboratory study

BREAK

1 hour Discussion

Thursday, 3 June 2021

Day 4:

Group discussions: (re)defining R&D workplan and goals: **open sessions** (use the same link)

09.00-10.00 Vienna time: Matching & optimizing irradiator and dosimetry systems. Discussion and Q&A time with Florent on getting our dosimetry right!

10.00-12.00 Vienna time (see table on page 5 for your local time) Europe, Africa & Asia15:00-17.00 Vienna time (see table on page 5 for your local time) The Americas (& Europe)Revision of the Logical matrix framework (to be edited on the document)

ANY TIME Other sub-group discussion, coordination & collaborations on specific activities, or One-on-one discussions on data/protocols/planned activities/etc (let me know by email if you wish to meet and when)

Final report- completion of all sections

Friday, 4 June 2021

Day 5:

Open sessions

10.00-12.00 Vienna time (see table on page 5 for your local time) Europe, Africa & Asia 15:00-17.00 Vienna time (see table on page 5 for your local time) The Americas (& Europe)

Final report compiled and completed

ANNEX 3: Abstracts of presentations

Optimizing the quality of sterile *Ae. albopictus* males released as part of a Sterile Insect Technique (SIT) feasibility study in Mauritius

Ambicadutt Bheecarry, Diana P. Iyaloo, Khouaildi B. Elahee, Varina Ramdonee-Mosawa, Nabiihah R. Munglee, Nilesh Latchooman, Srutee Ramprosand, Surendra Puryag

Vector Biology and Control Division, Ministry of Health and Wellness, Mauritius

When the national project MAR 5019 (aiming to investigate the use of the Sterile Insect Technique to control *Aedes albopictus* in Mauritius) was implemented; several areas for improvements were identified. Some of those areas are enumerated below and will be addressed during this CRP in Mauritius.

- (1) Although the sterility of released males were assessed throughout MAR 5019, a quality control system to accurately monitor male fitness was lacking. Hence, building from the work started at the IPCL, male performance will be assessed in the laboratory, semi-field and field conditions and the results compared and evaluated with the aim of developing a quick and effective quality control system for sterile males.
- (2) During irradiation studies conducted in a cesium-137 irradiator, the density of pupae at irradiation significantly impacted their level of sterility and pupae had to be irradiated at a density not exceeding 1500 per petri dish for an effective sterilization. Since gamma rays can only be effectively attenuated by very dense materials such as lead, it is unclear how pupal density could have impacted the level of radiation dose received. The main hypothesis is an increasing level of hypoxia with density, thus conferring increasing resistance to irradiation. This will be investigated during this CRP.
- (3) In an operational sterile release programme, it is essential that a compaction system for sterile *Ae. albopictus* males be developed to ensure that males are transported in a practical, cost-effective way with reduced effects on their competitiveness. Preliminary works have started at the VBCD to develop optimized protocols for the irradiation of *Ae. albopictus* males in the pupal and adult stages and to compare male fitness using both protocols. Furthermore, the effect of dose-rate and energy of the rays on the sterility and performance of the males using two different type of gamma irradiators (Cobalt-60 and Cesium-137) will also be investigated.
- (4) Finally, if travel restriction becomes more relaxed, the impact of irradiation on different strains of *Ae. albopictus* (originating from two dependencies of Mauritius), will be investigated.

Quality control procedures of *Aedes aegypti* sterile males to ensure effective area-wide integrated management programmes

M. T. Bakhoum¹, G. Diouf¹, A. G. Fall¹ and M.T. Seck¹

Although the sterile insect technique (SIT) remains the most effective strategy used to control insect pests, its application in area-wide integrated pest management (AW-IPM) programmes continues to increase in response to requests from the Member States. These requests include the development and refinement of the SIT packages for programmes to control mosquito populations. The successful implementation of area-wide integrated pest management, with an SIT component against these vectors, depends on the efficiency of irradiated sterile males to induce sterility in the target populations. Many factors from the sterile male production of mosquitoes to their release in the field determine the quality of released males and ultimately affect their performance in the field. The challenge is thus to perform adequate quality control procedures to monitor the quality of the sterile males of mosquito along the production chain and release, to ensure the effectiveness of implementing area-wide integrated pest management (AW-IPM) programmes. The main objective is to develop and evaluate adequate quality control procedures to be used for sterile insect technique (SIT) applications to control populations of Aedes aegypti. In this project, based in Senegal, we propose to assess the impact of the irradiation on the evolutionary response of Aedes aegypti populations in testing the flight ability and the competitiveness of Aedes aegypti males irradiated in the different stages (adult and pupae) under semi-field cages and field trial, including their survival and dispersal.

For the next 18 months, we will (1) assess the impact of dose responses in *Aedes aegypti* males irradiated as pupae and adult on the flight ability of irradiated males, and (2) evaluate the competitiveness of *Aedes aegypti* males irradiated in adult and pupae stages using doses giving induced sterility (IS) >99% under semi-field conditions.

¹ Laboratoire National de l'Elevage et de Recherches Vétérinaires de l'Institut Sénégalais de Recherches Agricoles (LNERV-ISRA), BP 2057, Dakar, Sénégal

Testing quality control methods for irradiated Aedes albopictus males

G. Mastronikolos¹, G. Balatsos², V. Karras², D. Papachristos², A. Kapranas², C.S. Ioannou¹, P. Milonas², Romeo Bellini³, Arianna Puggioli³, N. Papadopoulos¹ and A. Michaelakis²

The evaluation of this sterile insect technique (SIT) for Greece has already begun since the autumn 2018 in the area of Vravrona (Municipality of Markopoulo) against the Aedes albopictus. For the SIT trials irradiated males are transported from the CAA facility (Italy) to the Benaki Phytopathological Institute in Athens by air express carrier. In order to conduct the SIT pilot program, adults were sent every week in chilled foam boxes. Under the frame of the current CRP program (CRP code: D44004), we assessed several experimental procedures trying to investigate different parameters that might indicate the quality of the transported sterile males. Initially, the residual fertility of Greek Aedes albopictus strain (Vravrona colony) was evaluated and compared with other European strains. The quality characteristics of the sterile males of Ae. albopictus Vravrona colony in comparison with those of the wildish males of a recently established laboratory colony. Specifically, we evaluated the effect of mating, food and water stress on male survival, Effect of mating on male longevity and the male mating performance (mating propensity and male mating competitiveness). The results showed that the quality importance of the transported sterile males was very good. As a next step we are planning to implement a Mark-Release-Recapture studies on the dispersal capacity and post-capture longevity of irradiated of the Ae. albopictus. We will also try to include in MRR studies non-irradiated males of the Asian tiger mosquito aiming to record the (remaining) lifespan of the recaptured individuals maintained under laboratory conditions to clarify how their exposure to natural settings shape their longevity.

¹ Scientific Dept. of Entomology and Agricultural Zoology, Benaki Phytopathological Institute, 14561 Kifissia, Greece

² Dept. of Agriculture, Crop Production and Rural Environment, University of Thessaly, 38446 Magnisias, Greece

³ Centro Agricoltura Ambiente "G. Nicoli", 40014 Crevalcore, Italy

Standardization of irradiation process of *Aedes albopictus* males under massrearing conditions in support of SIT program in La Reunion Island

Lucie MARQUEREAU, Brice DEREPAS, Antonin LECLERCQ, Louis Clement GOUAGNA

Institut de Recherche pour le Développement (IRD), CNRS -IRD – UM : Maladies Infectieuses et Vecteurs – Ecologie- Génétique, Evolution et Contrôle (MIVEGEC), Reunion Island, France.

Abstract. Under the phase 2 of the R&D program to study the feasibility of the Sterile Insect Technique (SIT) for the control of Aedes albopictus on Reunion Island, one of the main challenge is to upscale the mass rearing as well as to optimize the irradiation system for large number of mosquitoes. The factors influencing the sterility level of male Aedes albopictus exposed to ionising irradiation are complex and include both endogenous parameters, i.e. developmental stages, duration of rearing in the lab, geographic origin of mosquito strains, and exogenous factors such as the bulk number of mosquitoes to be irradiated, holding and exposure conditions. Early experiments suggested that 35-40Gy from gamma and X-ray sources is the most appropriate dose for implementing SIT for the control of Aedes albopictus on the Island. This presentation will provide an update of further radio-sterilization studies carried out in an ongoing SIT feasibility program, where we used varying number of Aedes albopictus male pupae (c.a. 2000 – 14000 pupae per irradiation cycle) derived from a massrearing system, and test different conditioning atmospheres in order to establish optimal conditions for the mass-production of sterile males, beside reducing the level of residual fertility and maintaining sterile male quality. Though our objectives have been to identify the dose of X-ray radiation and irradiation conditions that would fully sterilize male pupae under mass-rearing conditions, the accidental release of sub-sterile male mosquitoes and residual females in an SIT program is possible, and likely has some associated potential ecological and health risks. Further studies are planned (1) to examine the fitness of male and female offspring originating from sub-sterile male parents x fertile female crosses, (2) to document the effects of releasing semi-sterile irradiated male Aedes albopictus on the target population gene pool, and (3) to investigate the response of sterile female Aedes albopictus to arbovirus infection. The implication of such studies for mass release of sterile mosquitoes in SIT program will be discussed.

Exploring the critical factors influencing the radiation sensitivity in irradiated males *Aedes aegypti*

Hadian I. Sasmita¹, Beni Ernawan¹ and Intan Ahmad²

- ¹ Center for Isotopes and Radiation Application, National Nuclear Energy Agency, Jakarta, Indonesia
- ² School of Life Sciences and Technology, Institut Teknologi Bandung, Bandung, Indonesia

Several factors within the radiation sterilization process are linked to the radiation sensitivity of males Aedes aegypti. Those factors could come from the environmental conditions and physics during the irradiation process, such as atmosphere, dose rate, and temperature; and/or biological conditions including stage, age, size & weight, diapause, and nutritional state. Exploring those factors is critically important to improve or, at least, to maintain the quality of irradiated males, leveling their competitors in the field. The studies exploring the listed factors should receive more attention to develop consistent, reproducible, and reliable irradiation procedures as one of determining factors in successful SIT application against Ae. aegypti. Among the above-mentioned factors, we have been investigating life stage, age and temperature factors on irradiation process conducted in Gamma-cell 220 applying varied doses. Biological parameters related to males' quality have been characterized for each dose and factor. Briefly, males' longevity, induced sterility level and mating competitiveness index were affected by dose received, life stage and age. Higher temperature applied prior to the irradiation resulted in higher induced sterility level and lower longevity. Further works within the scopes of CRP will be investigating acute and chronic irradiation using different type of gamma irradiators; different levels of oxygen atmosphere before and during irradiation; and different origins of the species. In order to do those works, we have been preparing the two irradiators with appropriate dosimetry system; mastering the technique to create hypoxia and normoxia conditions; as well as collecting Ae. aegypti field strains from the different origins of Indonesia.

Simultaneous application of MAT and SIT for management of Bactrocera dorsalis in South Africa: environmental and physiological considerations

Christopher W. Weldon¹, Aruna Manrakhan² and John S. Terblanche³

- ¹ Department of Zoology and Entomology, University of Pretoria, Hatfield, South Africa
- ² Citrus Research International, Nelspruit, South Africa
- ³ Department of Conservation Ecology and Entomology, Stellenbosch University, Stellenbosch, South Africa

Males of many Bactrocera Macquart (Diptera: Tephritidae) species are attracted to one of a number of semiochemical compounds referred to as phenylpropanoids. Due to their attractiveness, some of these chemicals, including methyl eugenol, are highly effective lures in traps that are also used for "male annihilation technique" (MAT). MAT can be used prior to sterile insect technique (SIT) programmes targeting Bactrocera species to reduce the abundance of wild males, thereby improving the sterile: wild male ratio. This sequential application of MAT followed by SIT was believed necessary to prevent attraction of released sterile males to MAT baits. However, it has been proposed that MAT and SIT may be applied simultaneously because prior exposure to a phenylpropanoid reduces subsequent male attraction to the same or a different chemical. An issue that needs to be addressed is whether pre-release nutritional treatments supported by joint FAO/IAEA-funded research are also compatible with simultaneous application of MAT and SIT. This is because sterile male Bactrocera fed yeast hydrolysate to improve their survival and mating performance respond more strongly to phenylpropanoid lures. This project, based in South Africa, will investigate some of the environmental and physiological variables that may interact with semiochemical pre-treatment to influence response of Bactrocera dorsalis (Hendel) to methyl eugenol. Specifically, we will: (1) Identify alternative, affordable and readily available semiochemicals for pre-release treatment of *B. dorsalis* that reduce responsiveness to traps baited with methyl eugenol; (2) Establish the responsiveness of B. dorsalis to traps baited with methyl eugenol when pre-treated with selected semiochemicals and nutritional supplements under varying semi-field conditions; (3) Determine whether pre-release treatment of B. dorsalis with selected semiochemicals and nutritional supplements affects flight, dispersal and metabolic rate; and (4) Document the field response to methyl eugenol by sterile *B. dorsalis* receiving pre-release treatments relative to untreated and wild males.

Development and evaluation of quality control methods for the application of the SIT in *Aedes aegypti*

Ariane Dor¹, Génesis Sánchez², Carlos F. Marina³, J. Guillermo Bond³ and Pablo Liedo³

In southern Mexico, a pilot project on Aedes aegypti Sterile Insect Technique is currently performed with a Genetically Diverse Strain (GDS). Initially, mosquitoes were chilled and manually released by ground; after that, they were released by air using a drone, involving an additional chilling step in the process. Because of the COVID-19 pandemic, releases have been stopped since March 2020, as well as the production of the mosquito's strain, making impossible to achieve any planned research. Nevertheless, in 2021, part of the specific objective 1 (to establish the baseline of the quality parameters of the mass-reared GDS) and the whole objective 3 (to assess the sexual performance of the mass-reared males) are attended. We are testing whether the chilling processes affects sterile males' survival, flight ability and sexual competitiveness. First, we will determine the effect of different chilling times on the survival and flying abilities of male mosquitoes under laboratory conditions. For that, four treatments plus a control (mosquitoes without chilling) will be performed. The first treatment consists of the manual release protocol, that is a chilling at 4 ° C for 25 minutes. The second, third and fourth treatment correspond to the air release protocol, consisting of a second chilling for 25, 50 or 100 minutes. For the survival test, the daily mortality of 100 males from each treatment will be evaluated until the last adult dies (three repetitions/treatment and control). For the flight ability test, 50 mosquitoes will be tested in a flight device for 2 hours (ten repetitions/treatment and control). To test the sexual competitiveness of irradiated males, the irradiated males will be chilled under two treatments: ground (on chilling at 4°C for 25 min) and air release (two chillings at 4°C for 25 minutes each). The control will consist of unchilled irradiated mosquitoes. The experiment will be carried out according to the protocol established by the IAEA and the Fried (1971) competitiveness index will be calculated.

¹ Consejo Nacional de Ciencia y Tecnología (Cátedras) commissioned to El Colegio de la Frontera Sur, Tapachula, Chiapas 30700, Mexico.

² El Colegio de la Frontera Sur (ECOSUR), Tapachula, Chiapas 30700, Mexico.

³ Centro Regional de Investigación en Salud Pública - INSP, Tapachula, Chiapas 30700, Mexico.

Optimization of irradiation dose and quality assurance of sterile male *Aedes aegypti*: A laboratory study

Kajla Seheli, Md. Forhad Hossain, Ananna Ghosh, Mahfuza Momen, Nahida Sultana and Md. Aftab Hossain

Insect Biotechnology Division, Institute of Food and Radiation Biology, Atomic Energy Research Establishment, Dhaka 1349, Bangladesh.

A country of some 160 million people, Bangladesh had struggled against its worst outbreak of dengue fever causing 164 deaths in the year 2019. Just two years back in 2017 chikungunya, another Aedes borne disease created significant concern in the country as more than 13000 people were infected. When it comes to transmitting diseases among people, mosquitoes are unsurpassed in the economic and health burdens they impose. In the absence of efficient drugs or vaccines and given the need to reduce the use of insecticides, international efforts are required to develop and implement new, complementary control techniques for mosquito species. The nuclear Sterile Insect Technique (SIT) is one such technique. Therefore, logical and phase conditional approach for mosquito population management through SIT could be considered very promising for future dengue mosquito management programme in Bangladesh. Insect Biotechnology Division of Institute of Food and Radiation Biology under the IAEA CRP grants, previously had established a mosquito insectary and has accomplished some basic researches on mass rearing, male sterility dose, adult male longevity and egg hatching rate etc. As radiation is deleterious to mosquito, careful studies are needed to select an optimal irradiation dose that will ensure the quality of sterile males for field release. Hence, currently we are focusing to determine the appropriate radiation dose that may satisfy the fitness qualities of irradiated male mosquito of Aedes aegypti for SIT applications. This study was conducted in laboratory conditions. We determined the effects of different doses of gamma radiation on flight ability, adult longevity and wing size of sterile males. The work plan for next two years are as follows: 1) Mating competiveness analysis of the irradiated males of A. aegypti. 2) Sex separation process will be further improved. 3) Up-scaling the production of sterile A. aegypti males up to 50 thousand per week. 4) The irradiation process for large volume of male pupae will be established.

Quality control of long-term mass-reared *Aedes albopictus* for suppression field trial in China

Yongjun Li^{1,2}, Meichun Zhang³, Xiaohua Wang¹, Yingyang Wei¹, and Zhiyong Xi^{1,3},

¹Guangzhou Wolbaki Biotech Co., Ltd., Guangzhou, China

The endosymbiotic bacterium Wolbachia is being developed as a tool to suppress mosquito populations and their transmitted pathogens, with successful field trials in multiple countries having resulted in efforts to scale-up the capacity to mass-produce mosquitoes for release. However, major challenges exist to achieving this goal, including concerns that mass-reared mosquitoes will adapt to laboratory conditions during long-term maintenance and experience inbreeding depression, resulting in poor performance of the released mosquitoes in the field. Here, we assessed the performance of the Aedes albopictus HC line infected with a triple-strain Wolbachia after mass-rearing at scaled-up densities of up to 15 million mosquitoes per week for over 50 generations. In comparison to the wild-type GUA line, the HC mosquitoes had desirable characteristics for mass-rearing and release, including robust male mating competitiveness, high female reproductive capacity, reduced vector competence for dengue virus, and increased Wolbachia density. Although the larval survival rate of the HC and GUA lines was similar, the HC larvae developed significantly faster, possibly because of up-regulation of the molting hormone 20-hydroxyecdysone-related gene E75 in the HC larvae. Our results indicate that over many generations mass-reared mosquito lines can retain their quality if large effective population sizes with sufficient genetic heterogeneity are maintained under optimized rearing conditions, and demonstrate the long-term feasibility of deploying Wolbachia-based approaches for area-wide management of mosquito vectors for disease control.

²Lingnan Statistical Science Research Institute, Guangzhou University, Guangzhou, China ³Department of Microbiology and Molecular Genetics, Michigan State University, East Lansing, Michigan, USA

Irradiation assays for Aedes aegypti from Ecuador

Patricio Ponce¹, Carlos Yanez¹, Varsovia Cevallos¹, Edison Vera², Carlos Cherrez³.

¹Instituto Nacional de Investigación en Salud Pública-INSPI, ²Escuela Politécnica Nacional, Departamento de Ciencias Nucleares, ³Ministerio de Electricidad y Energía Renovable, Subsecretaría de Control y Aplicaciones Nucleares (SCAN).

Dengue, zika and chikungunya diseases are present in Ecuador and affect mainly the population on the Pacific coastal zones, where dengue is considered endemic. Every year there are thousands of confirmed dengue cases. Chikungunya and Zika cases, since the first locally acquired cases reached high incidences in the coastal provinces and in the Amazon basin region.

The National Institute of Research in Public Health (INSPI) with IAEA support engaged in the SIT (Sterile Insect Technique) program to control *Aedes aegypti* populations in continental Ecuador and the Galapagos Islands.

We are monitoring the population of *Aedes aegypti* in the continent (Lita and Cachaco) and the Galapagos Islands. A colony of the insect from Lita has been reared in the laboratory to implement the SIT essays.

A critical part of the technique is to determine the radiation doses to sterilize the insects maintaining the competitiveness of males to mate with wild females when released in the field.

We have started a study to determine the doses to sterilize male mosquito pupae and measure the effects on mosquito male performance.

The irradiation is done in a semiautomatic irradiator JLShepard, Model 109 Cobalt-60, with 157.75 Gy /y dose rate. A dose map of the canister was done using Alanine dosimeters (Bruker, pellet type) to obtain dose rate and the calibration curve.

A canister was designed to hold seven plastic containers (30 ml) in five levels. Three pupae were placed in each container, 21 for each dose. The doses used were 40, 55, 60, 70 and 80 Gy. Radiation time varies from 14 (40 Gy) to 28 minutes (80 Gy). Preliminary results show high mortality rates (pupae and adults) as radiation doses increase. Mortality in the control group was 19%, with 40 Gy 38.1%, 55 Gy 61.9%, 60 Gy 57.1, 70 Gy 85.7%, 80 Gy 81%). Fertility rates (mean number of eggs per non-irradiated female) varied from 4 (control), 11 (40 Gy), 0 (55 Gy), 5 (55 Gy) 4 (60 Gy), and 0 (80 Gy). Viable eggs from irradiated males x non-irradiated females were produced only at 40 Gy (20%).

The next 18 months we plan to increase the number of irradiated pupae and measure the effects of radiation in the laboratory and field cages.

Optimizing bulk irradiation of mass-reared *Anopheles arabiensis* males in prospective of a pilot sterile male release programme in South Africa

Michael Samuel^{1,2,3}, Nonhlanhla Ntoyi^{1,2,3} and Givemore Munhenga^{1,2,3}

^{1.} National Institute for Communicable Diseases, Centre for Emerging Zoonotic and Parasitic Diseases, Johannesburg, South Africa, ²Wits Research Institute for Malaria, University of the Witwatersrand, Johannesburg South Africa, ³Insect Pest Control Laboratory, Joint FAO/IAEA Programme of Nuclear Techniques in Food and Agriculture, Seibersdorf, Austria

Anopheles arabiensis is a dominant mosquito vector of malaria in sub-Saharan Africa and the primary vector of the disease in South Africa. While the country has made great strides in malaria control through the use of indoor residual spraying of insecticide — namely DDT, supplemental measures are necessary to achieve the target of eliminating local transmission of the disease by 2023. The sterile insect technique (SIT) has shown potential to suppress and possibly eliminate target populations of non-vector pest species as well as *Aedes* arbovirus vector species. As such, it may be a feasible option for the country's vector control arsenal, as well as have implications for other sub-Saharan African countries aiming to control this malaria vector.

To date, we have collected several years of surveillance data at a target site in Mamfene, KwaZulu Natal and have established a wild type strain of the predominant *An. arabiensis* vector at the NICD, Johannesburg. A genetic sexing strain was crossed with the wild strain to provide us with a suitable strain for mass rearing, designated as GMK. We have also investigated alternative sexing methods, and produced irradiation data as a platform for the prospective bulk irradiation – including dosimetry. A customized irradiation canister was also designed to contain mosquito pupae for baseline irradiation investigation. Finally, we have a newly established mass rearing facility where we are currently upsizing the colony for large scale experiments, including a pilot release of sterile males planned for 2021. This follows multiple mark-release-recapture exercises conducted between 2016-2018.

Our aim in the immediate future is to optimize a process for the bulk irradiation of *An. arabiensis* mosquitoes and to develop appropriate quality measures. This will primarily require further investigation into a suitable irradiation surface/canister for large quantities of mosquitoes and assessment of the impacts of pupal density, the absence and presence of water, and, the absence and presence of oxygen on sterilization and fitness. We will also investigate the potential for irradiating adults of the species and develop a standardized method for conducting this, if feasible. The current target is to consistently be able to produce 50,000 sterile male mosquitoes per week by the end of 2021 and henceforth expand capacity and production.

Irradiation, Sterilization and Quality Control of Dengue Mosquito, *Aedes aegypti* in the Philippines

Glenda B. Obra ¹, Abigaile Mia J. Hila, ¹ Eleanor A. Rebua ¹, Haydee M. Solomon²

The implementation of this CRP Project started only in the last quarter of 2020. For the first year, the objective was to determine the sterilizing dose for Aedes aegypti and determine the effect of irradiation on survival and mating of Ae. aegypti. Dose mapping was initially done using alanine dosimeters to determine the position of the minimum and maximum dose absorbed by the sample using the container designed for the test. Irradiation of male Ae. aegypti pupae was done using the new PNRI Gamma Irradiator (Ob-Servo Sanguis) procured through the IAEA TC project PHI5033, which became operational June 2020. Preliminary trials included only two doses (15 and 90 Gy) and a control lot. Survival did not differ significantly between 15 and 90 Gy, including the control. For the subsequent trials, pupae were irradiated using six doses ranging from 15 – 90 Gy at 100% shielding. Unirradiated pupae served as the control. The longevity of adult males, in general, decreased with an increase in dose. Based on the results of the sterility tests, fertile eggs were observed even at the highest dose (90 Gy) in Trial 1, but not in Trials 2 and 3, where complete sterility was observed at 75 Gy. For the next 18 months, we will be continuing with the maintenance of our stock colony, radiosensitivity studies using 50 and 25%shielding, and quality control of irradiated and control Ae. aegypti. We will also try to test on supplements for irradiated mosquitoes. If the situation will permit, we will visit another potential site for SIT.

¹Agriculture Research Section, Atomic Research Division, Philippine Nuclear Research Institute- Department of Science and Technology, Commonwealth Avenue, Diliman, Quezon City, 1101

²Irradiation Services Section, Nuclear Services Division, Philippine Nuclear Research Institute-Department of Science and Technology, Commonwealth Avenue, Diliman, Quezon City, 1101

Development of protocols and materials for medium-large scale sterilisation by ionizing irradiation and electron-beam technology, and Quality Control of Aedes mosquitoes

CarlosTur¹, Ignacio Pla¹, David Almenar¹

¹ Empresa de Transformación Agraria S.A., S.M.E, M.P. (TRAGSA), Avenida de la Industria 26, 46980, Paterna, Spain;

The Sterile Insect Technique (SIT) has proven to be effective to suppress the wild mosquito populations at a small scale. However, the actual feasibility of SIT as a valid area-wide vector control method has to be tested at large scales. Most of the methods currently used in pilot projects will not be directly applicable to large scales considering a cost-effectiveness point of view. The Spanish public company TRAGSA is currently involved in the research of largescale methods in Aedes SIT. This research includes the mass sterilization of males and the application of quality control (QC) systems for the mass production of mosquitoes. Our recent experience in the pilot project against A. albopictus combined with new research in the area of sterilization by ionizing radiation in the genus Aedes shows that there is an unexpected inconsistence concerning the outcome of sterilization, even when similar methodologies are in use. The identification of the key factors involved in this lack of uniformity is currently a subject of major importance for the Aedes-SIT pilot projects. Although traditionally the sterilization at pupal stage has been preferred in SIT projects, there is an increasing interest in the sterilization in adult stage, since there may be advantages that can exceed the inconveniences of their difficult handling. On the other hand, the electron beam technology is currently used for the sterilization of millions of Medflies in Valencia. Our goal is the development of protocols for the sterilization of male mosquitoes with beam electron systems. We will explore the possibility of the irradiation in pupae and adult stages. Concerning QC, our goal is the incorporation of quality control tests in a global quality system that includes the routine performance of quality tests and an integrated system of quality information management. This protocol of QC will also include the routine irradiation dosimetry.

For the next 18 months we plan to (1) Analyse the collected data on sterilization during the pilot project; (2) Analyse the data on QC during the pilot project and stablishment of QC parameters and thresholds; (3) Research on the factors associated to heterogeneity in the induced sterility to pupae with Gammacell 220, including geometry of dose, environment, and pupae condition; (4) Validation of containers specifically designed for the irradiation and transport of pupae and adults in Gammacell 220 and electron-beam (5) Research on the sterilization by electron-beam; (6) Development of protocols for the routine dosimetry for Gammacell 220; (7) Evaluation and research on the application of image analysis to CQ methods.

Evaluating the influence of environmental factors on the swarming and mating competitiveness of sterile males of *Anopheles arabiensis* and the irradiation dosage on the vector competence of sterile females under semi-field and field conditions

Simon P. Sawadogo¹, Jean Jacques B Tioye¹, Serge Poda¹ and Roch K. Dabiré¹

¹ Institut de Recherche en Sciences de la Santé/Centre Muraz, Bobo-Dioulasso BP 545, Burkina Faso.

Due to the insecticide resistance developed by several malaria vector species and also to the lack of compliance of malaria control tools in the community level, the only use of insecticide- based control tools become challenging to reach the elimination level of malaria in the endemic African countries. The development of complementary methods became a crucial need. Among them the use of biological or genetic control of vectors being developed in lab level began promising. However, prior to implementing such tools or strategy in public health level, many steps remain to be rabbeted. In this perspective IAEA supports all countries aiming to develop biological control of both arboviruses or malaria vectors using the release of sterile males by irradiation alone or in combination with Wolbachia. But to better implement these techniques basic studies are needed to refine, standardise and sharing protocols. The mean objective of this study through this CRP is to test the competitiveness and the vector capacity and competence of respectively irradiated males and females of An. arabiensis under the influence of external factors such as temperature, seasonality, irradiation dosage. Specifically, we'll work on: (1) the kinetic of swarming and mating patterns of irradiated males in the lab using 3D system according to two irradiation dosages and temperature points, (2) the competitiveness of irradiated males in malaria sphere in dry and wet seasons (3) the density/dispersion and survival of marked/released and recaptured of irradiated males in the field around the river sides (4) the vector competence and capacity of irradiated females according two irradiation dosages.

Thinking about hypoxia and temperature treatments for improving sterile male performance in the field.

Daniel A. Hahn

Department of Entomology and Nematology, University of Florida, Gainesville, FL, USA

An important facet of sterile insect technique (SIT) is to consistently deliver high-quality, sexually competitive sterile males to the field that will be able to perform well. Yet, many steps in the sterile insect production and distribution pipeline can have negative effects on male performance: from mass rearing and handling to sterilization, shipping, and release protocols. Here I will give two case studies about how our lab and collaborators have used a variety of techniques in evolutionary physiology research to ameliorate the stresses incurred by insects at various stages in the sterile male pipeline. One important consideration for irradiation of large groups of insects is whether insects have access to adequate oxygen. Due to either accidental crowding or intentional packaging of insects in modified or controlled atmospheres, experiencing hypoxia prior to and during irradiation can affect both the dose needed to provide adequate sterility and post-irradiation male performance. I will discuss work in our lab that has shown irradiating Aedes aegypti pupae in low oxygen atmospheres increases the radiation dose needed to achieve 99% sterility and potentially improve post-irradiation male performance. Then, I will outline work currently underway that explores the effects of irradiation of compacted adult males under lowoxygen atmospheres on sterilizing doses and post-irradiation male performance. A second important consideration for sterile insect programs is to begin releases early in the season before wild populations grow large enough to be difficult to affect. Yet, males raised at warm temperatures in the lab may not perform well at seasonally low temperatures in the field. I will discuss work from our lab and collaborators showing substantial changes in thermotolerances of wild field populations across an entire mosquito community in North Florida, data that suggest wild males may be better prepared to perform in cool springtime conditions than lab-reared males. Then, I will outline work in progress to characterize the timescales over which lab-reared Ae. aegypti adults may be acclimating under field conditions to try to improve sterile male performance.

Can we improve the field performance of SIT *Aedes aegypti* through assisted thermal acclimation?

Heath A. MacMillan

Department of Biology, Carleton University, Ottawa, Canada, K1S 5B6

The majority of insects, including Aedes aegypti, are chill susceptible, meaning they suffer from performance deficits, sustain injury, and die at temperatures well above those that cause them to freeze. Ae. aegypti have historically been restricted to tropical and subtropical regions, but adults have been recently and repeatedly found in more poleward climates. This suggests that adult Ae. aegypti are capable of overwintering, but very little is known about their capacity for, and plasticity of, thermal performance and whether/how this plasticity could be used to improve performance of sterile males released in the field when the climate is suboptimal for release. We are working to characterize how thermal environments influence male Aedes performance in the laboratory and identify the physiological mechanisms that underlie plasticity in thermal performance observed. Our early work on this topic confirmed that Ae. aegypti are indeed capable of cold acclimation that mitigates cold-induced injury. In the coming months, we will extend this understanding with a focus on how chilling specifically impairs reproduction in this species and whether and how specific thermal treatments can mitigate these effects. We plan to do this using a custom-built laboratory system capable of producing 10-20 dynamic thermal environments for different animals simultaneously. Ultimately, we hope to test promising pre-treatments in a field setting using SIT males in order to develop best practice recommendations in matching thermal pre-treatments of sterilized insects to the prevailing climate.

Dosimetry challenges and irradiation modality effect on mosquito

Florent Kuntz and Abbas Nasreddine

Aerial CRT 250 rue Laurent Fries, 67400 Illkirch

X-ray irradiation of pupae and larvae becomes more and more attractive compared to gamma irradiation due to environmental and economic reasons. However, the usage of low to medium energy X radiation (lower than 300 keV) for low dose applications such as SIT treatments implies to control this process with sensitive, well characterized, and calibrated dosimetry systems.

Dosimetry for this kind of radiation energy is not trivial and if Cobalt60 calibrated dosimeters are used, one may have up to 30 % deviation due to the radiation spectrum differences.

In the past years, Alanine/EPR dosimetry system's response have been evaluated at Aerial. The first objective of this project is to set up a protocol which helps estimating the X radiation energy spectrum characteristics of partner's X- ray generators.

Traceable primary dosimetry with ionization chambers needs to be setup for this purpose and will make it possible to calibrate the Alanine /EPR dosimetry system in this particular radiation field. This would ensure consistency of irradiation doses between this CRP partners whatever the radiation type and energy in use.

The second work package of the proposed project is dedicated to radiation modality and dose rate impact on irradiated larvae and pupae. Samples from partners will be irradiated at same dose with low (up to100 kV), medium and high (starting from 0.8 MV up to 7 MV) energy X-rays as well as medium (2.2 MeV) and high (10 MeV) energy electron beams.

Dose rates (Gy/min) will be selected to obtain at least 1 decade difference between experiments. Thus, after post irradiation characterizations performed by the partners, irradiation modality and dose rate effect will be assessed. (Selection of larvae and pupae type is left to the competent partners.)

ANNEX 4: Intercomparison of dosimetry systems

PROFICIENCY TESTING BY INTERCOMPARISON OF DOSIMETRY SYSTEMS IRRADIATED WITH GAMMA (COBALT 60 SOURCE), 10 MEV ELECTRONS OR HIGH ENERGY X RAYS

Issued on: August 22, 2016
By: Florent KUNTZ

INTRODUCTION

The Proficiency Testing Programs by interlaboratory comparisons have proven to be a useful tool to give opportunity for participants to demonstrate their technical competence and ensure the quality and traceability of their measurements. It may also help to identify problems (if any) related to the performance of personnel, equipment calibration and adequacy of methods.

This exercise is developed to evaluate two aspects:

Part 1: The ability of participants to meet preset dose values (targeted doses).

Part 2: The ability of the participants to measure doses actually applied.

REFERENCES

ISO/IEC 13528:2005, Statistical methods for use in proficiency testing by interlaboratory comparisons.

NPL Report CIRM 29 "Guidelines for the Calibration of Routine Dosimetry Systems for use in Radiation Processing"; September 2009

ISO 14470-11 Food irradiation -- Requirements for the development, validation and routine control of the process of irradiation using ionizing radiation for the treatment of food ISO/ASTM 51204-12 Standard Practice or Dosimetry in Gamma Irradiation Facilities for Food Processing

ISO/ASTM 51431-11 Standard Practice for Dosimetry in Electron and Bremsstrahlung Irradiation Facilities for Food Processing

ISO/ASTM 51607:2013 "Practice for Use of an Alanine-EPR Dosimetry System" ISO/ASTM51275-13 Standard Practice for Use of a Radiochromic Film Dosimetry System ISO/ASTM51650-13 Standard Practice for Use of a Cellulose Triacetate Dosimetry System ISO/ASTM 51276-12 "Practice for Use of a Polymethylmethacrylate Dosimetry System" ISO/ASTM 51401-13 Standard Practice for Use of a Dichromate Dosimetry ISO/ASTM 51702-13 Standard Practice for Dosimetry in Gamma Radiation Facilities for Radiation Processing.

PROFICIENCY TESTING MANAGEMENT

Testing dosimeters

Proficiency test dosimeters: 4 alanine dosimeters (containing 4 pellets each) for each participant (1 is identified as control (Control / Do not irradiate) provided by Aérial. For each target dose value, only one provided alanine dosimeter and if necessary one dosimeter from the participant dosimetry system is irradiated.

Confidentiality

To ensure confidentiality performance of the participants, Aérial will safeguard the results issued by each participant so as to maintain the confidentiality of the data and results for the performance of participants.

Schedule

Date of reception of dosimeters by participants: October 2022

Deadline for reception of irradiated dosimeters by Aérial: December 2022

Date of report delivery: March 2022

Parameter to be evaluated

The parameter to determine is the delivered dose to the dosimeters and the ability to target a given dose.

Dosimeters should be irradiated to doses (to water) of 35 Gy, 70 Gy and 150 Gy. At this stage, irradiation with gamma (Cobalt 60 source), 10 MeV electrons or with X Rays (1 MV accelerating voltage minimum) is requested.

Proficiency testing registration

For registration, each participant will be sent an invitation email. Individual acknowledgement for participation is required to get the dosimeters.

Aerial will send to the participants, via the IAEA IPCL a package containing:

- a) 3 alanine dosimeters (each dosimeter contains 4 pellets)
- b) 1 alanine dosimeter to preserve as control, which should not be irradiated.

Proficiency testing progress

After registration, Alanine dosimeters will be sent to each participant along with an irradiation form, which must be completed by the participant after irradiation and sent with rapid mail to Aerial along with the irradiated dosimeters at the following address:

Florent KUNTZ
IAEA Intercomparison
Aerial-CRT
250 rue Laurent Fries
67412 Illkirch
France

@: florent.kuntz@aerial-crt.com Phone: +33 3 88 19 15 17 Each dosimeter referred to in paragraph a) should be irradiated only with one of the indicated doses, (35Gy, 70 Gy, and 150 Gy)

The control dosimeter referred to in paragraph b) must remain with the other 3 dosimeters mentioned in a), except at the time of irradiation. The control dosimeter should never be irradiated

The minimum dosimeter temperature has to be measured at the start of irradiation process, using a thermometer.

The maximum dosimeter temperature during irradiation has to be measured/evaluated throughout the irradiation process, using a thermometer/GEX thermolabel/experience. (Alternatively, measure the temperature near the dosimeter before and after irradiation and calculate effective temperature).

For each dose point, only one alanine dosimeter described in paragraph a) should be used, plus routine dosimeters belonging to the participant dosimetry system.

To ensure electronic balance, alanine and participant's dosimeters must be enclosed with polystyrene or PMMA of 3 to 5 mm thickness.

The design and manufacture of container phantom of dosimeters is in charge of the participant. It must ensure that Alanine dosimeter and routine dosimeter from participant gets the same dose. The dimensions of alanine dosimeters are found in Annex. Measurements of dose from dosimeters belonging to the participant's dosimetry system must be made using the technique and equipment used by the participant in their normal routine work.

Participants must return to Aerial the irradiated Alanine dosimeters and the control dosimeter, along with the irradiation form right after irradiation is completed. Irradiation form should be completed with the results of the participant's dosimeters dose, temperature of alanine dosimeter before irradiation and maximum temperature during irradiation, irradiation date, irradiation duration, radiation type, participants details, ...

STATISTICAL EVALUATION

Performance evaluator

xi dose value of the dosimeter irradiated by the participant measured by Aerial X dose value given by the participant (close to the assigned 35Gy, 70 Gy, and 150 Gy) u(xi) uncertainty (k=1) on dose measured by Aerial u(X) uncertainty (k=1) on dose given by participant

The evaluator will be the Z performance parameter:

$$Z = \frac{xi - X}{\sqrt{u(xi)^2 + u(X)^2}}$$

The acceptability criterion is:

If $-2 \le Z \le 2$ the result is considered acceptable.

If 2 < |z| < 3 the result is considered questionable.

If $|z| \ge 3$ the result is not acceptable.

NOTE: The statistical treatment of the data may vary from that described according to the feedback of the participant's results.

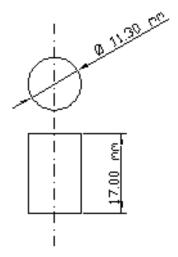
REPORT

Once the results are obtained from the participants, a preliminary report with the confidential results will be made and presented to IAEA.

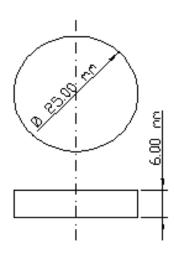
Final results will be presented during the second RCM of the CRP 'Mosquito Irradiation, Sterilization and Quality Control'.

ANNEX

Dosimeter holder dimensions for gamma irradiation



Dosimeter holder dimensions for electron beam irradiation



Aérial	IRRADIATION FORM	ID FE/I 01 /
		ID FE/I VI /

IRRADIATION FORM TO BE COMPLETED BY CRP PARTICIPANT

Participant details:	Contact person:
Full postal Address:	Phone:
	Fax:
	E-mail:

Irradiation information

Dosimeter ID Irradiati date	Irradiation duration	Temperature before irradiation (°C)	Maximum temperature during irradiation (°C)	Radiation type (XRay, y, EBeam)	Energy (MeV)	Assigned dose (kGy)
--------------------------------	-------------------------	-------------------------------------	---	--	-----------------	---------------------

Control	Do not irr	ndiata			

Absorbed dose readings with participant's dosimetry system(s)

Dosimeter ID	Participant dosimetry system	Measured dose (kGy)	Uncertainty (k=2) (kGy)		

Date:

Visa:

Please return this form with irradiated dosimeters to:

Florent KUNTZ
IAEA Intercomparison
Aérial-crt
250 rue Laurent Fries
F 67412 Illkirch
France

E mail : florent.kuntz@aerial-crt.com

ANNEX 5: Inter-lab comparison of flight ability and semi-field competitiveness

How is male Aedes mosquito flight ability data related to semi-field competitiveness index?

Objective: To know whether flight ability scores are correlated to male mating competitiveness.

Biological material: Aedes aegypti and Aedes albopictus

Rearing, irradiation and experimental conditions:

Rear male mosquitoes following standard validated protocols,

Provide 10 % sucrose solution ad libitum to adults

Make sure that the rearing schedule gives males of desired and synchronized age groups

Pupae sampling: Aliquot 110 pupae/sex in 100mL- cups (males and females separate). Collect enough for each experiment and the number of replicates needed (see below for flight tests and competitiveness designs).

Adult-compaction: after emergence, chill adult cages ($15 \times 15 \times 15 \text{cm}$) into the cold room (4° C for 10min) to knock down the mosquitoes; use a month aspirator to collect mosquitoes from each cage and transfer to $1 \times 1 \times 1$ cm compaction boxes (100 males/cm^3). Close the box with a piece of netting ($5 \times 5 \text{cm}$) and a plastic rubber band (1.5 cm = diameter) (Annex 2)

Irradiation: Irradiate en masse (100males/cm³) using 1×1×1 cm compaction boxes for adults (1-2 day-old) or pupae (24h-30h-old) following standard irradiation procedures (See <u>Guidelines for Irradiation of Mosquito Pupae in Sterile Insect Technique Programmes | IAEA</u>, Appendix I and III) with the dose inducing 99% sterility for your strain/irradiator. A higher dose will be used (40 Gy more for the effect of high dose irradiation on mating competitiveness experiment).

Laboratory room test conditions for flight test: 26 ± 2 C, RH%= 70 ± 10 , light: 500-1000 lux; time= 8-10 am (morning).

Semi-field large cage size: 175×175×175 cm, 5.36 m³ (Live Monarch. Boca Raton. USA)

Experiment. Effect of high irradiation dose

Irradiation: Males of 2-3 day-old will be irradiated with low irradiation (inducing more than 99% sterility) and high irradiation (40Gy more than the low dose) doses.

A Flight ability

Three treatments (low, high doses and non-irradiated)

Run the flight test on irradiated (with low and high doses) and non-irradiated male mosquitoes

Three replicates for each treatment

B Competitiveness in large cages

The following design will be used for the competitiveness. The test will be performed 1 day after irradiation with 3-4-day-old males.

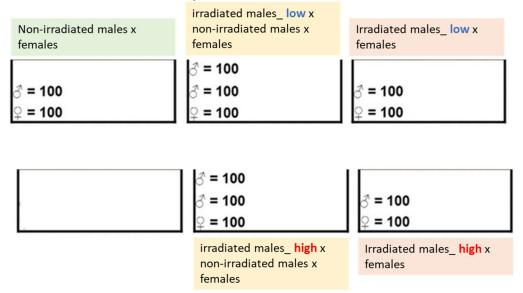


Figure 1. Experimental design in semi-field conditions. Three control cages (irradiated (low, high doses) and non-irradiated males only) and competition cages, each containing 100 males (irradiated and/or non-irradiated) and 100 virgin females. Low and high stand for low irradiation (inducing more than 99% sterility) and high irradiation dose (40Gy more that the low dose)

Procedures:

Only competition cages will be used in large cages in the semi-field settings Control mating cages will be $30 \times 30 \times 30$ cm but placed in the semi-field conditions Three cages for each competition treatment (6 large cages in total) will be placed in semi-field conditions

Males (irradiated and non-irradiated) will be released first and will be allowed to acclimate for 30min prior to releasing females (2-3-day-old).

After the mating period of 24 hours, females will be collected using mechanical aspirators, chilled to remove potential remaining males and cages.

Females will be brought back to the laboratory

Collected females' numbers will be recorded.

Females will be offered a blood meal for 2 consecutive days (30-60min/feeding event).

Daily survival will be monitored and egg cups for egg collection offered. One egg batch will be collected.

Competitiveness index will be calculated following Fried formula (see below parameters to be measured)

All females will be dissected to assess insemination rates (number of spermathecae filled with sperm) after egg collection.

PS: the use of rhodamine will allow true competitiveness

Parameters to be measured:

Flight test:

Number of escaped (flyers) and non-escaped (non-flyers) males

Competitiveness:

Number of eggs per cage (based on females recaptured from semi-field cages)
Fecundity for each treatment by dividing the number of eggs laid by the number of females still alive (before egg collection)

Insemination rates to estimate the average number of females that laid eggs and the average number of eggs laid per female; to assess mating propensity/treatment Egg hatch rates (fertility) by dividing the number of hatched eggs counted by the number of laid eggs (hatched + non-hatched). Eggs will be dried (1 week) prior to hatching (See Guidelines for Irradiation of Mosquito Pupae in Sterile Insect Technique Programmes | IAEA, pages 20-24)).

The competitiveness index (C) (Fried index): using egg hatch rates from the non-irradiated control (Ha), irradiated control (Hs) and competitiveness treatments (Ho) as follows: $C = ((Ha-Ho)/(Ho-Hs)) \times (N/S)$; where N is the number of non-irradiated males and S the number of irradiated males.

Each experiment will be repeated three times.

Script of the Flight ability test video

Link to the video:

https://www.dropbox.com/s/22tks0hhp31qokq/Flight%20test%20device%20instructional% 20video%20cut2%20with%20sub%20and%20music.mp4?dl=0

Script of the Flight ability test video:

0:00-0:06 "The flight ability of mosquitoes can be measured using a Flight Test Device, as developed by the Insect Pest Control Subprogramme."

0:19-0:28 "The Flight Test Device consists of six separate parts:

- a base plate;
- a transparent containment box with an open top and a circular netted opening;
- a top cover;
- the flight tube itself, composed of 40 individual tube's each 25 cm high with an inside diameter of 8 mm placed inside a large containment tube;
- a 12V fan with an air flow of 0.218m³/min, am acoustic noise of 20.6dB and a rated speed of 6000rpm;
- and finally, a rubber base ring with a square of netting."
- 0:29-0:39 "To assemble the Flight Test Device, begin by placing the base plate inside the rectangular containment box. The base should be placed with the metal rods facing downwards so that there is a space between the bottom of the containment box and the base plate.
- 0:39-0:51 "Next, cover the rubber base ring with the square of netting and fit it to the bottom of the large containment tube. Make sure the rubber ring fits the containment tube tightly, but do not to cover the small, 1 cm hole at the bottom of the tube yet."
- 0:52-0:57 "Move the tube inside the rectangular containment box and cover the latter with the top cover."
- 0:59-1:06 "Put 2-3 small pellets of BG lure from Biogents, Regensburg, Germany in the decoy cap on the top cover."
- 1:07-1:13 "Place the 12V fan directly on the decoy cap facing downwards so that air is blown into the containment box."
- 1:17-1:24 "Switch on the fan for all Flight Test Devices. Gently aspirate 100 male mosquitoes of the same age with a manual aspirator."
- 1:28-1:37 "Release them via the small hole at the bottom into the large containment tube of the Flight Test Device. Use the containment box's netted opening to ensure mosquitoes do not escape the Flight Test Device."
- 1:37-1:45 "Once all the mosquitoes are inside the containment tube, push the rubber base ring and netting upwards to cover the small hole through which mosquitoes were introduced by attaching the containment tube to the base plate. Repeat this procedure for at least 5 replicates per treatment that can be run in parallel."
- 1:48-2:14 "Confined within a small volume, the instinct of mosquitoes is to fly upwards, through one of the 40 flight tubes, and out into the large, containment tube."
- 2:19-2:25 "After two hours, cover the top of the containment tube with a petri dish of 9 cm of diameter and turn off all fans. At this point, the experiment is considered as complete."
- 2:26-2:32 "Slowly remove the containment tube through the net of the large circular opening in the containment box."
- 2:32-2:36 "When the tube is half-way out, be careful to hold the petri dish covering the top of the tube in place, to avoid any escapees."

2:36-2:41 "The mosquitoes remaining in the tube are considered as 'Non-fliers' whereas the ones remaining in the containment box are considered as 'fliers" to calculate the flight rate."

Mosquito compaction box (100males/cm 3) using 1×1×1 cm compaction boxes for adults (1-day-old)



Figure 2. Compacted males (100/cm³)